



- 01 Corporate Profile
- 02 Vision Mission Values
- 03 Business Mode
- 06 Chairman's Message
- 08 Operational Review
- 09 Corporate Developments and Corporate Social Responsibility
- 12 Financial Highlights
- 16 Board of Directors
- 19 Executive Managemen
- 20 Corporate Information
- 21 Corporate Governance Report
- 31 Financial Statements



COMBINE WILL TRANSFORMING IDEAS INTO INNOVATION!

CORPORATE PROFILE

Combine Will International Holdings Limited ("Combine Will") is a leading Original Design Manufacturer ("ODM") and Original Equipment Manufacturer ("OEM") supplier of corporate premiums, toys and consumer products. We are also a supplier of plastic injection and diecasting moulds for major manufacturers around the world and a distributor of state-of-the-art machineries and precision tools for mould making and automobile production.

For over 20 years, we have been manufacturing a wide range of competitively engineered custom products tailored to each of our clients' needs. We are able to achieve sustainable results by adopting a repeatable research and development ("R&D") execution model employed to drive innovation and focus on capabilities critical to building a strategic advantage. By setting a high benchmark on key performance metrics such as operational efficiency and development processes, we are able to boast an optimized product line, lower operating expenses and achieve high levels of consistency and quality. In turn, our clients are able to take advantage of these unique core capabilities to achieve their success and competitiveness.

Our project portfolio includes customers from Asia, Europe and North/South America and we have continuously demonstrated adequate and flexible capacity to handle production for leading multinational companies in their respective industries, ranging from toys and consumer products to international fast-food chains.

Based in Dongguan, Guangdong Province in the People's Republic of China, we have over 10,000 workers in our six manufacturing facilities located in Dongguan and Heyuan, Guangdong Province as well as our latest plant in Guangxi Province.

01



02



BUSINESS MODEL

Combine Will's vertically integrated business model which includes a broad spectrum of services and capabilities in the design and supply of premium products, toys, consumer products, industrial plastic injection and die-cast moulds and machine sales, positions us as a unique one-stop solution provider that sets us apart from the competition.

03

ANNUAL REPORT

ODM/OEM

We are a niche ODM/OEM of corporate premiums, toys and consumer products. Our ODM/OEM R&D team is fully integrated with our manufacturing and production team to ensure a one-stop, seamless development of our customers' products from inception to fruition.

Our R&D team is involved in the customers' projects right from conceptualisation to the production and supply of products and solutions. Whether it is an innovative idea from a customer or one that is initiated by us, our R&D team is involved in various aspects of the development process such as providing designs to meet the product specifications and giving advice on the functional capabilities and manufacturability of the products. Our commitment to employing new processing methods in integrating aesthetics, form and moulding has helped customers to conceptualise and launch novel product lines. Where required, we will set up a specific testing centre for the evaluation of customers' products which has, in the past, resulted in quicker turnaround and shorter time to market.

We utilise innovative processing methods and applications of unique technologies for use in our production process, so that our customers can benefit from greater cost savings and enhance their competitiveness.

MOULDS AND TOOLING

We are one of the major manufacturers of plastic injection and die-casting moulds in Southern China. In addition to the production of moulds and tooling for our ODM/OEM products, we produce moulds and tooling as well as production fixtures for the automobile and consumer and household products industries. Our latest technologies and state-of-the-art equipment and software, such as the high-speed CNC machines, five-axis CNC machines and precision EDMs help shorten the production lead time and ensure reliable quality output on our moulds and tooling for our customers.

MACHINE SALES

We distribute, install and provide after-sales services for advanced machines and precision tools for our customers who are in the manufacturing of mould and die-cast products and automobile parts. These include metal-cutting machines, precision measuring instruments and cutting tools, together with the required operating software, which are aimed at providing a comprehensive solution for our customers. We represent equipment manufacturers from Japan, the USA, Germany, the United Kingdom, Taiwan and Italy, whose products are recognised for their consistency, quality, accuracy and flexibility in the manufacturing process.



SCALING NEW HEIGHTS

CU

CHAIRMAN'S MESSAGE



06

COMBINE WILL INTERNATIONAL HOLDINGS LIMITED

Dear Shareholders,

2014 began with a positive note where there was optimism in the economic recovery of the US economy which through the year provided comfort with the slow but sure emergence of a stronger US market which is expected to drive the world economy. However, optimism over the recovery of the US economy was marred by uncertainty over events in the European Community where the election of a new Greece government may potentially lead to financial instability and the continued unrest in Ukraine continues to be a concern. In Asia, Japan's Abenomics has not produced the expected results and China, while seeing slower growth, has also seen signs of weakness, raising concerns on whether it is able to engineer a soft landing to cushion the effects of its slowdown. Nevertheless, 2014 marked a year where the efforts of our challenging restructuring have borne fruits. With this strong set of results, we are very pleased to announce that Combine Will International Holdings Limited ("Combine Will" or together with its subsidiaries, "the Group") is firmly on the track of recovery with net earnings of HK\$18.6 million on the back of increased revenue of HK\$2,068 million.

Our improved performance for FY2014 augurs well for our future as it demonstrates that the strategies we adopted in streamlining of our operations to focus on profitable segments and target our core customers have been effective. We have also enhanced our competitiveness by introducing new technologies and improved work methods. As a result, we are optimistic of the outlook of our business in 2015, as we continue our focus on fulfilling the needs of our core customers and devote resources into R&D and automation processes to improve our efficiency.

On behalf of the Board of Directors, I would like to present to you this Annual Report and Audited Financial Statements of

our Group for FY2014.

FINANCIAL REVIEW

Our Group revenue of HK\$2,068.1 million was an increase of HK\$648.1 million or 45.6% over our revenue for FY2013 of HK\$1,420.0 million. This was achieved on the back of strong ODM/OEM sales which registered record growth. Group pretax profit of HK\$22.7 million reflected a significant increase of HK\$17.2 million or 312.7% over Group pre-tax profit of HK\$5.5 million recorded for FY2013.

Our balance sheet position improved further with increased net asset value per share of 2,022.82 HK cents for FY2014 (FY2013: 1,981.96 HK cents) and a positive bank and cash balance of HK\$53.9 million. Earnings per share ("EPS") for FY2014 was 56.84 HK cents per ordinary share, compared to EPS of 22.15 HK cents per ordinary share for FY2013.

REVIEW OF OPERATIONS ODM/OEM

ODM/OEM continued to be the main driving segment of the Group with a significant improvement in revenue growth, increasing from HK\$1,120.4 million in FY2013 to a record of HK\$1,789.0 million for FY2014 and contributed 86.5% to total Group revenue in FY2014. With the strong and continuous support of our core customers, FY2014 was an extremely busy and substantial year where we embarked on a number of initiatives to improve personnel allocation, increase capacity and improve production processes. One of our executive directors was especially dedicated to directly oversee personnel staffing and requirements of the ODM/OEM segment. We expanded our injection workshop and invested in 73 sets of injection moulding machines to increase our injection moulding capability. To improve production flow, we consolidated our die casting processing lines and centralized the die casting production operations from two factories

into one, and restructured and streamlined operational and production processes. Our efforts were successfully reflected in a significant improvement in our gross profit margins.

In the coming year, we expect the ODM/OEM segment to continue to be the main income generator and we intend to continue to strengthen our product development, focus on improving our product quality and further invest in automation in order to strengthen our foundation for future progress.

MOULDS & TOOLING

With continuous price competition in the China market, revenue for the Moulds and Tooling segment decreased by HK\$75.4 million to HK\$79.4 million, a reduction of 48.7% compared to HK\$154.8 million in FY2013 and contributed 3.8% to the Group total revenue for FY2014. To address the strong competition, we undertook a downsizing exercise by disposing of excess machines and reducing surplus staff and workers to achieve a reduced but appropriate production capacity to fulfil customers' requirements in view of the reduced business opportunities.

MACHINE SALES

Revenue for Machine Sales increased by HK\$55.0 million to HK\$199.8 million, an increase of 38.0% compared to HK\$144.8 million in FY2013 aided by a recovery in the China market and contributions by new product brands secured in FY2014. Compared to our results in FY2012, revenue generated by Machine Sales in FY2014 has staged a full recovery, increased by HK\$11.0 million or 5.8% in sales. Despite increased revenue, gross profit was lower by HK\$4.4 million compared to FY2012. Going forward, our strategy for Machine Sales is to broaden the product brands and gradually increase the gross margin for new brands secured.

PROSPECTS AND STRATEGIC INITIATIVES

According to the China Toy & Juvenile Products Association, China's toys export totalled US\$26.34 billion in 2014, up by 41.37% year on year, of which, the export of traditional toys (include dolls, educational toys, puzzles, electric trains and toy musical instruments etc.) exceeded US\$14.14 billion, up by 14.20% year on year, accounting for 53.68% of China's total toys export in 2014. However, with rising minimum wages and higher operating costs, manufacturers are increasingly looking for alternatives to increase their operating margins.

With lower oil prices, a better employment picture, and an uptick in consumer confidence in the US, the outlook for toys over the medium-to-long term is better than it has been for years.

While our ODM/OEM segment has performed well, we cannot afford to rest on our laurels. With increasing consumer demands on product quality, we are required to meet more stringent quality regulatory provisions as manufacturers of child products are increasingly involved in quality control at the initial production stages. In meeting the challenges of a reduced availability of workers and increased minimum wages together with the pressure of RMB appreciation in China, the Company has to focus on maintaining the quality of production and improve worker productivity to maximize and extract existing production potential while meeting the large daily production volumes.

In response to these challenges, we intend to continue our efforts to increase productivity by automating processes.

Our company has also implemented product trial production process monitoring and measurement and control of quality under the HACCP (Hazard Analysis and Critical Control Point) system framework. To further enhance the potential productivity of production workers, we introduced an incentive bonus system encouraging workers to maximize their productivity. We have also established a co-ordination and control team to integrate and adopt a unified approach to the outsourcing process.

We are also evaluating the possibility of setting up operations in low wage structure countries to reduce operation costs and increase margins.

Our Mould and Tooling segment will continue to face strong competition with downward pressure on prices. To address these challenges, we will adopt the approach of concentrating our resources to focus on strengthening the development of key customers and will undertake further internal staff reorganization and rationalization where necessary. To minimise disruptions and ensure a smooth transition, we have identified key experienced employee to guide and lead new workers to ensure the stability of production processes. We have also discontinued several projects involving the production of large moulds and will adopt the approach of utilising internally developed strengths combined with external outsourcing to supplement production requirements when required.

As the China manufacturing sector outlook continue to languish, large-scale investment in machine and equipment is weak. Our strategy for our Machine Sales segment is to secure new competitive brands, compete by lowering our margins and strengthen promotion efforts.

ACKNOWLEDGEMENTS

We will continue with our strategy of continued emphasis on greater automation and infrastructure, improvements in business process and continued research and development into the design of new products. This implies a conservative approach to our cash management.

The Board has decided not to declare dividends for FY2014 in light of the aforementioned reasons.

The recovery of our business is due to the efforts of our management and employees who have been instrumental in carrying out the challenging process of the restructuring necessary to ensure our survival. I would like to express my gratitude to the management team and staff for their dedication and hard work over the year without whom, we may not be able to achieve the strong results we have for FY2014.

I would also like to express our gratitude to our shareholders, dealers and suppliers, business associates, financial institutions and the regulatory authorities for their trust and support of the Group.

To my fellow Board of Directors, thank you for your valuable contributions to our Group.

Dominic Tam

Executive Chairman and Chief Executive Officer Combine Will International Holdings Limited

07

OPFRATIONAL REVIEW



SEGMENTAL OVERVIEW

80

COMBINE WILL INTERNATIONAL HOLDINGS LIMITED

REVENUE

Our Group achieved strong results for FY2014 with record revenue of HK\$ 2,068.1 million for the financial year ended 31 December 2014 ("FY2014), an increase of 45.6% compared with FY2013. Profit before tax of HK\$22.7 million for FY2014 was higher by HK\$17.2 million or 312.7%, compared to HK\$5.5 million in FY2013. The strong performance of the ODM/OEM segment together with a modest recovery of the Machine Sales segment have more than offset the subdued performance of our Moulds and Tooling segment.

ODM/OEM

ODM/OEM has turned in another successful year with a significant increase in revenue of HK\$668.6 million or 59.7%, from HK\$1,120.4 million in FY2013 to HK\$1,789.0 million in FY2014. With the record performance, the revenue contribution of ODM/OEM segment increased from 78.9% to 86.5%. Gross profit attributed to this segment also increased from 55.1% to 87.0%.

Going forward, recognizing that this segment would remain the main revenue and group profit generator for our Group, we will continue our strategy to focus our group's resources on this core business segment.

While there will be continued upward cost pressures in FY2015 due to the increase of worker's minimum wages in the PRC, we will address these challenges by devoting resources into R&D and automation processes to improve our efficiency, to continue to focus our attention on engaging and serving our core customers, and to further improve the design of new and existing products with the aim of lowering manufacturing costs.

With the strong support of our core customers, we intend to strengthen our product development, focus on enhancing product quality and further invest in automation and equipment to improve our production processes.

MOULDS AND TOOLING

With the downsizing of the Moulds and Tooling business segment, revenue generated decreased by HK\$75.4 million or 48.7%, from HK\$154.8 million in FY2013 to HK\$79.4 million in FY2014. Revenue contribution of Moulds and Tooling decreased from 10.9% to 3.8%.

Going forward, our focus for Moulds & Tooling will be to strengthen our engineering design capability with the aim of securing core customers. In view of the uncertain economic outlook in the PRC, we expect 2015 to be another challenging year for the Moulds and Tooling business segment.

MACHINE SALES

There was a turnaround in the results of Machine Sales with revenue back to the same level of FY2012. Revenue for Machine sale business segment increased by HK\$55.0 million, from HK\$144.8 million in FY2013 to HK\$199.8 million in FY2014. Despite the recovery, revenue contribution of Machine Sales was marginally lower at 9.7% compared to 10.2% in FY2013 mainly due to the strong performance of the ODM/OEM business segment. Gross profit attributed to Machine Sales was also lower at 21.6% for FY2014, compared to 43.3% in FY2013.

With a slow recovery in the China market, and with revenue contribution from new product brands secured, revenue from Machine Sale has recovered, albeit at the expense of lower gross profit margins.

In FY2015, we will continue our efforts on providing value-add services to our customers and will also seek to expand the product brands it represents so as to offer more choices in fulfilling their requirements.

CORPORATE DEVELOPMENTS AND

CORPORATE SOCIAL RESPONSIBILITY



Even in the midst of pursuing economic growth and development, Combine Will has steadfastly promoted corporate social responsibility. This is done by ensuring the protection of the employment rights of our factory workers, while ensuring that our standards for business ethics, environmental protection, and occupational health and safety continue to meet the needs of both our legal and customer requirements. This strengthens our business and brings competitive advantages for long-term positive impact to shareholder value.

Our employees are our greatest asset. We have been committed to sustainable growth in the Group to attract and retain the best talent, and to invest and allocate resources in staff training and development in order to continue to improve the quality and productivity of our employees. This ensures that the Group and its employees remain competitive in today's increasingly volatile and ever-changing markets.

In 2014, we provided a wide range of knowledge and skills training programmes. This included topics such as mechanical operations, fire safety and workplace safety etc. This amounted to a total of 78,956 employees undergoing training, with 86,692 hours of training conducted. We also launched the Work Improvement Team initiative comprising of members of varying seniorities from different departments continued to boost productivity and increase efficiency. We are proud to announce that more than 286 members have participated in this initiative and more than 190 original projects were presented.

Over the years we have remained committed in reducing the impact of our business operations on the environment. Apart from compliance with regulatory laws, we have also continued to adhere and make improvements towards environmentally and ecologically responsible practices. We are dedicated to reducing energy consumption and the amount of waste materials produced, while increasing the use of reusable

and recyclable products in order to reduce the Group's environmental impact. As at 2014, all the factories under the Group's purview have invested a total of approximately RMB 3,234,000 dollars in various projects to reduce the Group's environmental impact.

Since the establishment of our volunteer team, we now have more than 120 volunteers in 2014 who have jointly organized a total of 56 volunteer activities. By participating in such events, the Group hopes to strengthen ties with the community, instil a sense of social responsibility in our employees, and promote teamwork and cooperation within the Group.

In 2014, for the first time, our volunteer team participated in the Outward Bound Corporate Challenge, a charity event comprising a series of charity fundraising games which pits various teams from around the globe against each other in friendly competition. The benefits are twofold; it would help to enhance the teamwork and bonding of the Group's employees, and also help the Hong Kong Outward Bound School to raise funds to help weaker and disadvantaged communities have an opportunity to participate in a quality "outdoor experience". This event was particularly meaningful, and as a bonus, we were also fortunate enough to win three awards, including the Shield Category Champion, Toy Elite Cup Champion and The Best New Team. We will continue to encourage employees to actively serve the community, in order to realize the vision of sustainable development.

The Group also received the following awards for its contributions to society in 2014:

Award	Awarding Authority
2013/2014 Hang Seng Pan	Federation of
Pearl River Delta	Hong Kong Industries
Environmental Awards	and Hang Seng Bank

09





For the year (HK\$'mil)	FY2010	FY2011	FY2012	FY2013	FY2014
Revenue	1,597.0	1,778.2	1,526.6	1,420.0	2,068.1
Gross Profit	274.7	219.9	179.6	78.9	167.8
Profit before tax	135.6	68.9	53.2	5.5	22.7
Profit attributable to shareholders	103.8	40.6	37.1	7.3	18.6
Basic EPS (HK cents)	31.7	123.71	113.1	22.2	56.8

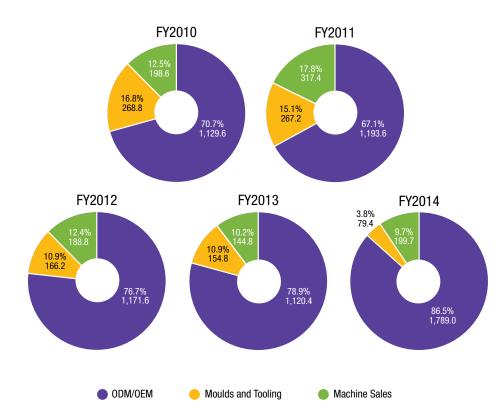
¹Adjusted for the share consolidation exercise completion in April 2011, pursuant to which every 10 existing shares were consolidated into one share

As at 31 December (HK\$'mil)	FY2010	FY2011	FY2012	FY2013	FY2014
Total Assets	1,591.5	1,765.9	1,365.1	2,178.2	1,782.4
Total Liabilities	1,025.5	1,155.8	715.1	1,515.7	1,106.4
Total Equity	566.0	610.1	650.0	662.6	675.9
Net cash (used in)/ generated from operating activities	(34.9)	67.6	(16.3)	20.4	116.3
Cash and cash equivalents	160.0	106.8	54.8	67.5	53.9

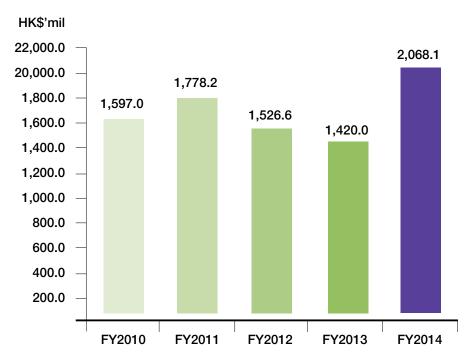
12

COMBINE WILL INTERNATIONAL HOLDINGS LIMITED

REVENUE BY SEGMENTS (HK\$'MIL)



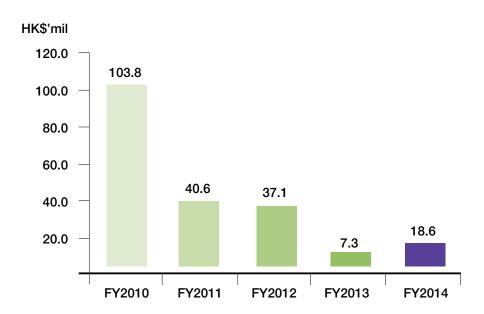
REVENUE



13

ANNUAL REPORT 2014

PROFIT ATTRIBUTABLE TO SHAREHOLDERS







BOARD OF **DIRECTORS**





Role: Executive Chairman and Chief Executive Officer

Date of first appointment as director: 27 December 2007

Date of last re-election as a director: 29 April 2014

Length of service as a director (as at 31 December 2014): Approximately 7 years

Board committee(s) served on: Nil

Academic & Professional Qualification(s): Honorary Bachelor of Science Degree in Production Engineering and Management, Loughborough University, United Kingdom

Present Directorships (as at 31 December 2014):

Listed Companies: Nil

Others: DJKS Holdings Limited

Major Appointments (other than Directorships): Nil Past Directorships in listed companies held over the preceding three years (from 1 January 2012 to 31

December 2014): Nil

Mr Tam Jo Tak, Dominic is the co-founder, Executive Chairman and Chief Executive Officer of our Group. He was appointed to our Board on 27 December 2007. Since the inception of the Group in 1992, he oversees all business and management activities of the Group and is responsible for setting business directions and goals, exploring new business opportunities and the overall customer relationships of the Group. Mr Tam has more than 25 years of experience in toy product development and the manufacturing industry. Prior to setting up our Group, he was a product development director at Zindart Industrial Co., Ltd from 1989 to 1991. He held senior positions with many US companies in Hong Kong from 1982 to 1988 in the areas of production planning, quality control and engineering. Companies he has served in, Galco International Toys, LJN Toys, ERTL (HK) Ltd, Ideal Toys and Hong Kong Industrial Co., Ltd. He was also a visiting lecturer of the Hong Kong Polytechnic from 1980 to 1983. Mr Tam was the Chairman of the Hong Kong Diecasting Association in 2000 and 2001 and has been the Honorary Chairman thereafter. He has been a committee member of The Toys Manufacturer's Association of Hong Kong from 2002 up to now. Mr Tam graduated with an Honours Bachelor of Science degree in Production Engineering and Management from the Loughborough University in the UK in 1980.



MR YAU HING WAH, JOHN, 59

Role: Executive Director

Date of first appointment as director: 27 December 2007 Date of last re-election as a director: 29 April 2014

Length of service as a director (as at 31 December 2014): Approximately 7 years

Board committee(s) served on: Nil

Academic & Professional Qualification(s): Higher Certificate in Production and Industrial Engineering, Hong Kong Polytechnic, Hong Kong

Present Directorships (as at 31 December 2014):

Listed Companies: Nil

Others: DJKS Holdings Limited

Major Appointments (other than Directorships): Nil. Past Directorships in listed companies held over the preceding three years (from 1 January 2012 to 31 December 2014): Nil

Mr Yau Hing Wah, John is the co-founder and Executive Director of our Group and is responsible for the operations of our ODM/OEM business segment. He was appointed to our Board on 27 December 2007 and has been with the Group since its inception in 1992. Mr Yau has more than 25 years of experience in the toys industry. Between 1983 and 1991, Mr Yau was a director at Wah Shing Toys Co., Ltd and was responsible for the production and operations of the company for approximately ten years. Prior to that, he served as an apprenticeship inspector at the Labour Department (HK government). From 1981 to 1983, he joined Kingsway Toys Co., Ltd. for two years as a factory manager. From 1979 to 1981, he was also a factory manager of Marx Toys Co., Ltd. and was responsible for the factory operations of the company. Mr Yau graduated with a Higher Certificate in Production and Industrial Engineering from the Hong Kong Polytechnic, majoring in Production Engineering in 1981.

16



MR CHIU HAU SHUN, SIMON, 55

Role: Executive Director

Date of first appointment as director: 8 October 2007

Date of last re-election as a director: 27 April 2012

Length of service as a director (as at 31 December 2014): Approximately 7 years and 2 months

Board committee(s) served on: Nil.

Academic & Professional Qualification(s): School of Business, Indiana University, USA

Present Directorships (as at 31 December 2014):

Listed Companies: Nil

Others: Simon Chiu and Associates Limited, DJKS Holdings

Limited

Major Appointments (other than Directorships): Nil Past Directorships in listed companies held over the preceding three years (from 1 January 2012 to 31 December 2014): Nil

Mr Chiu Hau Shun, Simon is an Executive Director of our Group and prior to 1 October 2006, he was responsible for the finance and accounts of the Group. He was appointed to our Board on 8 October 2007 and has been with our Group since 2000. He is currently principally engaged in Human Resources, Administration and Corporate Affairs for our Group. He is also a director of Simon Chiu and Associates Limited, a PRC consultancy business which he founded in 1997. Prior to setting up his own business, he was the chief financial officer of various companies, such as Hua Yang Industrial Co., Ltd., Waly Decoration Company Limited, DMC Hong Kong Limited and G.J.M. Hong Kong Ltd. He was also an assistant general manager of Sumida (HK) Limited from 1991 to 1993. He started his career as an accountant at Arthur Andersen & Co. where he practised for close to eight years. Mr Chiu received his education from the Indiana University School of Business, USA.



MR CHEUNG HOK FUNG, ALEXANDER, 50

Role: Non-Executive and Lead Independent Director

Date of first appointment as director: 28 March 2008

Date of last re-election as a director: 29 April 2014

Length of service as a director (as at 31 December 2014): Approximately 6 years and 9 months

Board committee(s) served on: Audit Committee (Chairman), Nominating Committee (Member), Remuneration Committee (Member)

Academic & Professional Qualification(s): Certified Public Accountant, Hong Kong, Chartered Accountant, Australia and New Zealand, Professional Diploma in Company Secretaryship and Administration, Hong Kong Polytechnic, Hong Kong, Master Degree of Laws, University of New England, Australia, Bachelor Degree of Laws, University of New England, Australia

Present Directorships (as at 31 December 2014):

Listed Companies: Titan Petrochemicals Group Limited

Others: Nil.

Major Appointments (other than Directorships): Barrister (High Court of Hong Kong), Accredited General Mediator (HKIAC)

Past Directorships in listed companies held over the preceding three years (from 1 January 2012 to 31 December 2014): Daqing Dairy Holdings Limited

Mr Cheung Hok Fung, Alexander is our Independent Non-Executive Director and was appointed to our Board on 28 March 2008. Mr Cheung is currently practising law as a barrister in Hong Kong. He has over 20 years of experience in corporate governance, accounting and auditing, tax planning and compliance as well as dispute resolution. He received his accountancy training in the tax departments of Ernst & Young, Hong Kong and Coopers & Lybrand, Singapore from 1989 to 1992. He then joined M. C. Packaging (Hong Kong) Limited working in its corporate development and Hong Kong listing rules compliance function. He started his public accounting and financial advisory practice in 1994. He switched to law in 2006.

17

BOARD OF **DIRECTORS**





Role: Non-Executive and Independent Director

Date of first appointment as director: 28 March 2008

Date of last re-election as a director: 26 April 2013

Length of service as a director (as at 31 December 2014): Approximately 6 years and 9 months

Board committee(s) served on: Audit Committee (Member), Nominating Committee (Chairman), Remuneration Committee (Chairman)

Academic & Professional Qualification(s): Fellow Chartered Accountant of Singapore, Degree in Accountancy, National University of Singapore, Singapore, Master of Arts Degree in International Relations, International University of Japan, Japan, General Manager Program, Harvard Business School, USA

Present Directorships (as at 31 December 2014):

Listed Companies: China Hongcheng International Holdings Limited, Debao Property Development Ltd, Dukang Distillers Holdings Limited, Shanghai Turbo Enterprises Limited, mm2 Asia Ltd

Others: Jack Capital Solutions Pte Ltd, Legami Pte Ltd, Ricesse Management Inc

Major Appointments (other than Directorships): Nil.

Past Directorships in listed companies held over the preceding three years (from 1 January 2012 to 31 December 2014): E Frontier Global Pte Ltd, E Frontier Singapore Pte Ltd, Singapore Capital Partners Pte Ltd, Wealth Partners Singapore Pte Ltd, Sunray Holdings Limited, Wealth Management Inc.

Mr Chia Seng Hee, Jack is our Independent Non-Executive Director and was appointed to our Board on 28 March 2008. Mr Chia currently runs his own investment advisory firm Jack Capital Solutions Pte Ltd, which he set up in June 2005, after spending twenty years in both the private and public sectors, substantially in Japan and China. Mr Chia was Senior Director, International Enterprise Singapore (the former Trade Development Board) covering China operations from Shanghai. He was also with Singapore Technologies, Government of Singapore Investment Corporation as well as Arthur Andersen in marketing, asset management and consulting capacities respectively. Mr Chia graduated from the National University of Singapore with a degree in Accountancy and from the International University of Japan with a Masters of Arts degree in International Relations. He is qualified as a Certified Public Accountant. He also completed the General Manager Program at Harvard Business School.



MR NING LI, 51

Role: Non-Executive and Independent Director

Date of first appointment as director: 8 May 2009

Date of last re-election as a director: 26 April 2013

Length of service as a director (as at 31 December 2014): Approximately 5 years and 8 months

Board committee(s) served on: Audit Committee (Member), Nominating Committee (Member), Remuneration Committee (Member)

Academic & Professional Qualification(s): Bachelor of Law Degree, University of Political Science and Law, PRC, Master of Law, University of International Business and Economics, PRC

Present Directorships (as at 31 December 2014): Listed Companies: Nil

Others: Jade Group (China) Ltd., Vanguard Express Co., Ltd, Beijing Liantuo Environment and Energy Resources Investment Co., Ltd, China Art International Travel Agency

Major Appointments (other than Directorships): Nil Past Directorships in listed companies held over the preceding three years (from 1 January 2012 to 31 December 2014): Nil

Mr Ning Li is our Independent Non-Executive Director and was appointed to our Board on 8 May 2009. Mr Ning started out his career as a lawyer in Beijing Chaoyang Law Firm from 1985 to 1993, before moving on to establish his own practice, Beijing Tianda Law Firm in 1993. His main areas of practice encompassed restructuring, mergers and acquisitions of private limited companies, initial public offerings as well as real estate, and he has represented listed companies such as Hubei Qianjiang Pharmaceutical Co., Ltd., Songliao Automobile Co., Ltd., Cangzhou Chemistry Industry., Ltd. and over 50 real estate projects in Beijing. Since 2002, Mr Ning is engaged in various businesses based in the PRC and is currently the Chairman of several Boards, namely, Jade Group (China) Ltd. which primarily provides immigration services; Vanguard Express Co., Ltd, a company that provides finance services; and Beijing Liantuo Environment and Energy Resources Investment Co., Ltd, which invests in the environment and energy resources field. In addition, he is also an Executive Director of China Art International Travel Agency. He graduated with a Bachelor of Law degree from the University of Political Science and Law, PRC, and a Master of Law from the University of International Business and Economics, PRC.

18

FXFCUTIVE MANAGEMENT

ZHENG NAIQIAO, KOULMAN Director, Head of Moulds and Tooling Business Unit

Mr Zheng Naiqiao, Koulman is our Director, Head of Moulds and Tooling Business Unit and is responsible for the market and technological development, operations and quality control of our Moulds and Tooling Business Unit.

Prior to joining our Group in 1999, Mr Zheng was a manager of the overseas vendor operations of Liberty Classics Inc for approximately seven years. Prior to that, he was a production and operations manager at Dyna Mechtronics Inc. and was responsible for the production of the CNC machining centres and manufacturing systems of the company. From 1978 to 1982, he was an engineer at the factory of Specialised Production Equipment in Guangzhou, PRC.

Mr Zheng graduated with a Master of Science in Mechanical Engineering from the Northeastern University in Boston Massachusetts, USA.

LI HIN LUN, ALAN

General Manager, Head of Sales and Marketing, ODM/OEM Business Unit

Mr Li Hin Lun, Alan has been the General Manager, Head of Sales and Marketing, ODM/OEM Business Unit since 1994 and is responsible for the operations, administration and shipping department in our Group's Hong Kong office for the ODM/OEM Business Unit.

Prior to joining our Group, Mr Li had close to seven years of experience working in the die-cast and plastic toy manufacturing industry, having been at Paka Toys from 1991 to 1994 as a senior engineer and a design engineer in Kader Industrial Co., Ltd. from 1989 to 1991. He was also a project engineer at Forwind Windsome Co., Ltd. from 1987 to 1989 and engaged in project development of toys from design to manufacturing.

Mr Li graduated with a higher diploma in Production and Industrial Engineering from the Hong Kong Polytechnic in 1987.

QIU GUO LIAN, DAVID General Manager, Head of Operations, ODM/OEM Business Unit

Mr Qiu Guo Lian, David has been the General Manager, Head of Operations of our ODM/OEM Business Unit since 1992 and has been responsible for the plant operations of our ODM/OEM Business Unit.

Prior to joining our Group, he was a senior supervisor at Wah Shing Toys Co., Ltd. for four years and was involved in production planning and material control.

Mr Qiu graduated with a college diploma in Education in English from the Huizhou Educational College in 1987.

HUNG KAM TIM, SAMUEL General Manager, Head of Machine Sales Business Unit

Mr Hung Kam Tim, Samuel has been the General Manager, Head of Machine Sales Business Unit since 2000 and is responsible for the management and operational activities of the Group in relation to our Machine Sales business segment.

Prior to joining our Group, he was a regional sales manager at Leeport Machine Tools Co., Ltd. and was involved in the sales and marketing, strategic planning and operational activities of the company for approximately eight years.

Mr Hung graduated with a Bachelor of Engineering (Manufacturing) with first class honours and a Master of Arts degree in Quantitive Analysis for business from the City University of Hong Kong in 1992 and 1996, respectively

SU CHENG, DAVID Acting Chief Financial Officer

Mr Su Cheng, David has been the Acting Chief Financial Officer of our Group since August 2014 and is responsible for the accounting and financial operations of the group.

Prior to joining our Group, Mr Su had worked at Shenzhen Dong Rung Tax Advisory Company from 2006 to 2009 as a senior manager and was responsible for the financial consulting and tax planning and also the review

of the tax audit reports. He was also a senior project manager at China Resources Vanguard Company Limited from 2003 to 2006.

Mr Su graduated with an Accounting degree from the Shenzhen University, China in 1998 and is a certified public accountant of the Chinese Institute of Certified Public Accountants and a certified Internal Auditor.

MIU KA KEUNG, KEVIN Chief Supervisory Officer

Mr Miu Ka Keung, Kevin has been the Chief Supervisory Officer of our Group since October 2010 and is responsible for supervising and overseeing the group compliance matters.


Mr. Miu is also a director of Vinco Financial Group Limited and is mainly responsible for corporate and business development for our Group and also overseeing our Group's compliance matters. Mr Miu is registered with the Securities and Futures Commission (SFC) of Hong Kong as a Responsible Officer to supervise the regulated activities of Type 1 (Dealing in securities) and Type 6 (Advising on corporate finance).

Mr Miu entered the financial services industry in the early 1990s and has gained extensive experience and knowledge in corporate finance, equity capital market, private equity investment, debt and structured finance, listed company compliance and internal control. He is currently a non-executive director of LED International Holdings Limited, a company listed on the Alternative Investment Market of the London Stock Exchange, and he is also the Chairman of its audit committee and a member its remuneration committee.

Mr Miu holds a Bachelor's degree in Accounting awarded by The Hong Kong Polytechnic University and a Master in Business Administration awarded jointly by the University of Wales and the University of Manchester.

19

CORPORATE INFORMATION



20

COMBINE WILL INTERNATIONAL HOLDINGS LIMITED

BOARD OF DIRECTORS

Tam Jo Tak, Dominic
Executive Chairman and
Chief Executive Officer
Yau Hing Wah, John
Executive Director
Chiu Hau Shun, Simon
Executive Director
Cheung Hok Fung, Alexander
Lead Independent
Non-Executive Director
Chia Seng Hee, Jack
Independent Non-Executive Director
Ning Li
Independent Non-Executive Director

AUDIT COMMITTEE

Cheung Hok Fung, Alexander (Chairman) Chia Seng Hee, Jack Ning Li

NOMINATING COMMITTEE

Chia Seng Hee, Jack (Chairman) Cheung Hok Fung, Alexander Ning Li

REMUNERATION COMMITTEE

Chia Seng Hee, Jack (Chairman) Cheung Hok Fung, Alexander Ning Li

COMPANY SECRETARY

Ng Joo Khin, LLB (Hons)

REGISTERED OFFICE

Cricket Square, Hutchins Drive P.O. Box 2681 Grand Cayman KY1-1111 Cayman Islands

PRINCIPAL PLACE OF BUSINESS

Combine Will (Dongguan) Industrial Co., Ltd. Xin Cheng District, Heng Li Zhen Dongguan Guangdong Province The PRC

SINGAPORE SHARE TRANSFER AGENT

Boardroom Corporate & Advisory Services Pte. Ltd. 50 Raffles Place #32-01 Singapore Land Tower Singapore 048623

AUDITORS

RSM Nelson Wheeler Certified Public Accountants, Hong Kong 29/F, Caroline Centre 28 Yun Ping Road Hong Kong

Partner-in-charge: Mr Wong Poh Weng, FCPA (With effect from FY2011)

JOINT AUDITORS

RSM Chio Lim LLP 8 Wilkie Road #03-08 Wilkie Edge Singapore 228095

Partner-in-charge: Mr Ng Thiam Soon (With effect from FY2012)

PRINCIPAL BANKERS

Hang Seng Bank Limited 83 Des Voeux Road Central Hong Kong

The Hongkong and Shanghai Banking Corporation Limited 10/F, HSBC Main Building 1 Queen's Road, Central Hong Kong

CORPORATE GOVERNANCE REPORT

The Directors and Management of Combine Will International Holdings Limited are committed to achieving and maintaining high standards of corporate governance, in compliance with the principles set out in the Code of Corporate Governance 2012 (the "Code") issued by the Singapore Corporate Governance Committee and the relevant sections of the Listing Manual (the "Listing Manual") issued by the Singapore Exchange Securities Trading Limited (the "SGX-ST").

The corporate governance practices of the Company for the financial year ended 31 December 2014 are described herein under the following sections:

- I Board Matters
- II Remuneration Matters
- III Accountability and Audit
- IV Communication with Shareholders
- V Dealings in Securities
- **VI** Material Contracts
- VII Risk Management
- **VIII Interested Person Transactions**
- IX Use of Proceeds Raised from the Initial Public Offering of the Company

I. BOARD MATTERS

(Principles 1, 2, 3, 4, 5 and 6 of the Code)

Board's Conduct of its Affairs

The Board of Directors of the Company (the "Board") is responsible for supervising the management and affairs of the Company. In providing stewardship for the Company, the Board also endeavours to enhance and protect long-term returns and value for its shareholders. The Board's primary duty is to ensure that the Company is managed in the best interests of shareholders as a whole, while taking into account the interests of other stakeholders, and at the same time not losing track of its viability.

There is a clear division of responsibilities in the top management with clearly defined lines of responsibility between the Board and executive functions of the management of the Company's business. The Board is assisted by experienced and qualified executive officers of the Company.

Broadly, the responsibilities of the Board include but are not limited to the following:

- reviewing and approving overall business strategies developed and recommended by the Management;
- ensuring that decisions and investments are consistent with long-term strategic goals;
- ensuring the Company is operated to preserve its financial integrity and its operations are in accordance with policies approved by the Board;
- providing oversight in ensuring that the Company's activities are consistent with the strategic intent, operating
 environment, effective internal controls, capital sufficiency and regulatory standards;
- overseeing, through the Audit Committee (the "AC"), the quality and integrity of the Company's accounting and financial reporting systems, disclosure controls and procedures, internal controls and risk management systems;
- · reviewing transactions entailing any material acquisitions or disposals of assets; and
- assuming overall responsibility for corporate governance.

The Company has put in place a set of guidelines and clear directions to Management on matters reserved for the Board's decision and approval, and such matters are set out as follows:

- matters involving a conflict of interest for a substantial shareholder or a director;
- annual capital expenditure budget or any unbudgeted capital expenditure exceeding \$\$2,000,000;
- corporate governance policies;
- new or additional investments exceeding \$\$2,000,000;
- disposal of assets or investments with net book value or fair value exceeding S\$2,000,000;
- pledging of assets or investments with a net book value exceeding \$\$2,000,000 for financing purposes;
- increase or decrease in any subsidiary's capital of more than S\$5,000,000; and
- provision of corporate guarantees or letters of comfort.

21

I. BOARD MATTERS (con'd) Board Composition and Guidance

Presently, the Board consists of six members, comprising three independent non-executive Directors and three executive Directors. The Nominating Committee (the "**NC**") assesses the independence of each Director, taking into account the guidance in the Code for assessing independence. On this basis, Mr. Cheung Hok Fung, Alexander, Mr. Chia Seng Hee, Jack and Mr. Ning Li are independent Directors. A brief profile of each Director is presented in the Profile of Board of Directors section of this Annual Report and their shareholdings in the Company and its subsidiaries as at 31 December 2014 are disclosed in the Directors' Report for the financial year ended 31 December 2014.

CORPORATE GOVERNANCE REPORT (cont'd)

There is a good balance between the executive and non-executive directors. There is also a strong and independent element on the Board. Nevertheless, given the scale of the Company and the complexity of the business, the size of the Board will be reviewed from time to time to ensure that it can provide the optimum balance to facilitate effective decision-making. The Board, taking into account the scope and nature of the operations of the Company, considers the current size of six directors to be adequate for effective decision-making.

The Board has used its best efforts to ensure that the Directors appointed to the Board have the appropriate mix of expertise and diversity in experience, such that each of them possesses the background and knowledge in technology, finance, business and management skills critical to the Company's business to enable the Board to make sound and well considered decisions.

Members of the Board comprise professionals that provide core competencies to ensure the effectiveness of the Board. Such core competencies include accounting, finance, strategic ability, business acumen, management experience and in-depth understanding of the industry and customer base, familiarity with regulatory requirements, as well as knowledge of risk analyses and control.

Board Committees

The Board has established specific committees to assist in the efficient implementation of its functions, namely, the AC, the NC and the RC. Specific responsibilities have been delegated to each of the committees. These committees function within clearly defined terms of reference and operating procedures, which are reviewed on a regular basis.

The Board meets on a quarterly basis at least and ad-hoc meetings are convened as and when circumstances require. The Company's Articles of Association provide for Directors to participate in Board and Board committee meetings by means of teleconference, video conferencing or audio visual equipment.

The Board also receives documents on matters requiring its consideration prior to and in advance of each meeting and for circular resolutions. The Board papers and papers accompanying circular resolutions are required to be comprehensive and encompass both quantitative and qualitative factors so that informed decisions can be made. All proceedings of Board and Board Committee meetings are minuted and signed by the respective Chairmen of the meetings.

During the financial year ended 31 December 2014, the number of meetings held by the Board and its committees and the details of attendance are as follows:

	Board of	Directors	Audit Committee		Remuneratio	n Committee	Nominating Committee		
Name of directors	No. of meetings held	No. of meetings attended							
Tam Jo Tak, Dominic	4	4	-	-	-	-	-	-	
Yau Hing Wah, John	4	4	-	-	-	-	-	-	
Chiu Hau Shun, Simon	4	4	4(a)	4(a)	1(a)	1(a)	1(a)	1(a)	
Cheung Hok Fung, Alexander	4	4	4	4	1	1	1	1	
Chia Seng Hee, Jack	4	4	4	4	1	1	1	1	
Ning Li	4	4	4	4	1	1	1	1	

22

I. BOARD MATTERS (con'd)

Executive Chairman and Chief Executive Officer, and Lead Independent Director

Mr. Tam Jo Tak, Dominic is the co-founder, Executive Chairman and Chief Executive Officer of the Group.

Since the inception of the Group in 1992, Mr. Tam oversees all business and management activities of the Group and is responsible for setting out business directions and goals, exploring new business opportunities and maintaining overall customer relationships of the Group. Mr. Tam has more than 25 years of experience of toy product development and the manufacturing industry.

Mr. Tam is also responsible for heading the Board and ensures that all Directors receive sufficient relevant information on financial and non-financial matters to enable them to participate actively in the Board's decision-making process. The Board is of the opinion that the appointment of Mr. Tam as Executive Chairman and Chief Executive Officer of the Company does not affect the effective running of the Board. In compliance with the Code, the independent non-executive directors comprise half of the Board, and they bring to bear objective and independent judgment to the decision-making processes of the Board and provide an adequate check and balance for the executive directors.

The Code recommends the appointment of a lead independent director to whom any concerns of shareholders may be conveyed where such concerns were not resolved through the normal channels or for which such channels are inappropriate. For this purpose, Mr. Cheung Hok Fung, Alexander has been appointed as the Lead Independent Director.

Led by Mr. Cheung, the independent non-executive directors meet periodically without the presence of the other directors to discuss matters in relation to the Group. Subsequent to each such meeting, Mr. Cheung, in his capacity as the Lead Independent Director, provides feedback to Mr. Tam, the Executive Chairman and Chief Executive Officer of the Company.

Board Membership

The NC comprises entirely of Independent Non-Executive Directors, namely:

Mr. Chia Seng Hee, Jack (Chairman)

Mr. Cheung Hok Fung, Alexander

Mr. Ning Li

The principal functions of the NC are set out below:

- recommending to the Board on all board appointments and re-appointments;
- deliberating on the re-nomination of Directors and succession planning, particularly the Executive Chairman and
 Chief Executive Officer, having regard to the Director's contribution and performance (e.g. attendance at meetings,
 preparedness, participation and candour). All Directors are subject to re-nomination and re-election at regular intervals
 and at least every three years pursuant to the Company's Articles of Association. A newly appointed Director will have
 to submit himself for retirement and election at annual general meetings;
- determining annually whether or not a Director is independent pursuant to the guidelines set out in the Code, and in accordance with such amendments made thereto from time to time;
- making recommendations to the Board on the development of a process for evaluation of the performance of the Board, its board committees and directors, and proposing objective performance criteria that address how the Board has enhanced long-term shareholder value;
- assessing the effectiveness of the Board as a whole, and the contribution by each individual Director to the effectiveness of the Board; and
- recommending to the Board on the review of training and professional development programs for the Board.

The Independent Non-Executive Directors have multiple board representations. However, the NC is satisfied that the Directors have been able to devote adequate time and attention to fulfil their duties as Directors of the Company, in addition to their multiple board representations.

The NC notes the requirement under the Code for companies to fix the maximum number of listed company board representations that their directors may hold and to disclose this in their annual report. Details of such directorships and other principal commitments of our Directors may be found on pages 16 to 18. As time requirements are subjective, the NC recognises that its assessment of each Director's ability to discharge his or her duties adequately should not be confined to the sole criterion of the number of his or her board representations. Thus, it will also take into account contributions by Directors during Board and Board Committee meetings and their attendance at such meetings, in addition to each of their principal commitments.

23

CORPORATE GOVERNANCE REPORT (cont'd)

I. BOARD MATTERS (con'd)

The Board through the NC ensures that it recruits to the Board only individuals of sufficient calibre, knowledge and experience to fulfil the duties of a Director appropriately. The NC first establishes and reviews the profile required of Board members and makes recommendations to the Board on the appointment, re-nomination and retirement of Directors. When an existing Director chooses to retire or is required to retire from office by rotation, or the need for a new Director arises, the NC will review the spectrum of expertise, skills and attributes of the Board based on its existing composition. Subsequently, the NC will identify the Company's needs and prepare a shortlist of candidates with the appropriate profile for nomination or re-nomination. Where necessary, the NC may seek advice from external search consultants.

A newly appointed director will be briefed on the Group's business and governance practices and will attend formal courses conducted by the Institute of Directors to familiarise himself with the regulatory environment in Singapore and the roles and responsibilities as a director of a listed company.

From time to time, the Directors will also continue to undergo relevant training programmes where necessary with regard to any new developments, particularly on relevant new laws, regulations and changing commercial risks. During the financial year ended 31 December 2014, the Directors underwent a training session conducted by legal counsel on the requirements of the Code as well as the Listing Manual.

Board Performance

The NC reviews the criteria for evaluating the Board's performance as a whole and the contributions by each Director. Based on the recommendations of the NC, the Board has established processes for evaluating the effectiveness of the Board and its Directors. The Board, led by the Lead Independent Director, also assesses the effectiveness of the Executive Chairman.

The performance criteria for the Board, Board Committees and individual Directors will include an evaluation of the size and composition of the Board, the Board's access to information, accountability, Board processes, Board performance in relation to discharging its principal responsibilities, communication with management, corporate integrity, managing the Company's performance, strategic review, Board Committee effectiveness, the Chief Executive Officer's performance and succession planning, Director development and management, risk management and standard of conduct of the Directors. The NC also takes factors such as attendance, preparedness, participation and candour at Board meetings into consideration.

In addition, an annual performance evaluation will be conducted during each financial year to assess effectiveness of the Board and contribution of each Director. The purpose of the evaluation is to increase the overall effectiveness of the Board. As part of the annual performance evaluation, the NC conducted a peer appraisal process whereby Directors were requested to complete appraisal forms to assess the overall effectiveness of the Board and the Board Committees, as well as each individual Director's contributions to the Board and Board Committees. The results of the appraisal exercise would be considered by the NC, which would then make recommendations to the Board, thus helping the Board to discharge its duties more effectively.

Access to information

Prior to each Board meeting, Directors are provided with timely and complete information to enable them to fulfil their responsibilities. Information provided includes background information on matters to be addressed by the Board, copies of disclosure documents, monthly internal financial statements, risk management reports, budgets, forecasts, and reports of variances from budgets and forecasts.

The Directors have separate and independent access to Management. Prior to each Board meeting, Directors are provided with timely and complete information from Management to enable them to fulfill their responsibilities. The Directors also have separate and independent access to the Company Secretaries. All Board and committee meetings are to be conducted in the presence of the Company Secretaries to ensure that Board procedures are followed and applicable rules and regulations are complied with. The Board is responsible for the appointment and removal of the Company Secretaries.

Where members of the Board, either individually or as a group, seek independent professional advice, after consultation with the Chairman, such expenses will be borne by the Company.

24

II REMUNERATION MATTERS

(Principles 7, 8 and 9 of the Code)

Procedures for Developing Remuneration Policies

The Remuneration Committee (the "RC") consists of the following Independent Non-Executive Directors:

Mr. Chia Seng Hee, Jack (Chairman)

Mr. Cheung Hok Fung, Alexander

Mr. Ning Li

The RC is for responsible for the following:

- recommending to the Board a framework of remuneration for the Directors and key executives, and determining
 specific remuneration packages for the Chief Executive Officer and each Executive Director. The recommendations
 of the RC are submitted for endorsement by the entire Board. Each member of the RC is to abstain from voting on
 any resolutions and making any recommendations and/or participating in any deliberations of the RC in respect of his
 remuneration package. As such, no Director is involved in deciding his own remuneration; and
- reviewing and administering the Company's compensation schemes such as the Combine Will Employee Share
 Option Scheme (the "Scheme") from time to time. As part of its review, the RC shall ensure that all aspects of the
 Scheme are comparable to schemes implemented by other similar companies within the industry.

The current policy of the RC in respect of Directors' remuneration is to provide the remuneration packages necessary to attract, retain and motivate Directors of the quality required to manage the business of the Company and to align the interest of the Directors with those of shareholders.

Level and Mix of Remuneration

The RC reviews and recommends a general framework of remuneration for the Board and key management personnel, with specific packages for each. The RC's recommendations would be submitted for endorsement by the entire Board.

In fine-tuning remuneration packages, the RC takes into consideration pay and employment conditions within the industry and in comparable companies. In addition, for executive Directors and key executives (who are not Directors), the Company's relative performance and individual performance are factored into each remuneration package. The RC ensures that such performance-related remuneration is aligned with the interests of shareholders, promotes the long-term success of the company, takes account of the risk policies of the company, is symmetric with risk outcomes and is sensitive to the time horizon of risks.

The remuneration of non-executive Directors will be appropriate to their respective levels of contribution, taking into account factors such as effort and time spent, and their responsibilities. The Board will recommend the remuneration of the non-executive Directors for approval at the annual general meetings of the Company.

Remuneration Components

Remuneration benefits for both executive Directors and key executives (who are not Directors) comprise a fixed component and a variable component.

The fixed component comprises the base salary. The variable component includes a performance bonus, which shall be determined based on the Company's relative performance and individual performance. To comply with the Code, the Company will be incorporating appropriate "claw-back mechanisms" to allow it to reclaim the variable incentive-based component of remuneration from directors and key management personnel in the exceptional circumstances of (i) misstatement of financial results; or (ii) misconduct resulting in financial loss to the Company.

25

II REMUNERATION MATTERS (cont'd)

Disclosure of Remuneration

The remuneration of the Directors for the financial year ended 31 December 2014 is disclosed below:

Name	Salary / Directors' fees (%)	Bonus (%)	Benefits in kind (%)	Share options (%)	Share -based incentives (%)	Other long- term incentives (%)	Total compensation (S\$'000)
Executive Directors							
Tam Jo Tak, Dominic	100.0	-	-	-	-	-	253
Yau Hing Wah, John	100.0	-	-	-	-	-	253
Chiu Hau Shun, Simon	100.0	-	-	-	-	-	229
Non-executive Directors							
Cheung Hok Fung, Alexander	100.0	-	-	-	-	-	70
Chia Seng Hee, Jack	100.0	-	-	-	-	-	70
Ning Li	100.0	-	-	-	-	-	60

The remuneration of the key executives (who are not Directors) for the financial year ended 31 December 2014 is disclosed below:

Name	Salary (%)	Bonus (%)	Benefits in kind (%)	Stock options (%)	Share -based incentives (%)	Other long- term incentives (%)	Total Compensation (S\$'000)
Key executives (who are no	t Directors)						
Zheng Naqiao Koulman	100.0	-	-	-	-	-	252
Qiu Guo Lian, David	80.4	19.6	-	-	-	-	250
Li Hin Lun, Alan	80.4	19.6	-	-	-	-	208
Hung Kam Tim, Samuel	100.0	-	-	-	-	-	256
Tsang Hung Leung, Alan(1)	100.0	-	-	-	-	-	84
Su Cheng, David	69.8	30.2	-	-	-	-	50

The total remuneration paid to the top five key executives (who are not Directors) is S\$1,100,000.

The aggregate amount of termination, retirement and post-employment benefits that may be granted to the Directors, the Chief Executive Officer and the top five key executives (who are not Directors) is \$\$2,035,000.

Note:-

With effect from 13 August 2014, Mr. Tsang Hung Leung, Alan, has resigned as Chief Financial Officer of the Group and Joint Company Secretary of the Company, and Mr. David Su Cheng has been appointed as Acting Chief Financial Officer of the Group. Please refer to the announcement dated 15 May 2014 for further details.

The Combine Will Employee Share Option Scheme

The Company has on 18 April 2008 adopted the Scheme for eligible employees who have contributed significantly to the growth and performance of the Group. The Scheme is designed as a share incentive plan which recognises the contributions of such employees who are important to the success and continued well-being of the Group. The Scheme complies with the relevant rules as set out in Chapter 8 of the Listing Manual, and is administered by the RC.

Except for controlling shareholders or their associates, confirmed group employees (including executive directors), employees of associated companies (except if the Company has control over the associated company) and non-executive directors (including independent directors) of the Group shall be eligible to participate in the Scheme.

The aggregate number of shares over which the RC may grant options on any date, when aggregated with the number of shares issued and issuable in respect of all options granted under the Scheme, shall not exceed 15% of the issued shares of the Company (excluding treasury shares) on the day preceding the date of the relevant grant.

26

II REMUNERATION MATTERS (cont'd)

The options that are granted under the Scheme may have exercise prices that are set (i) at a price (the "Market Price") equal to the average of the last dealt prices for the shares on the Official List of the SGX-ST for the three (3) consecutive market days immediately preceding the relevant date of grant of the relevant option of a Share; or (ii) at a discount to the Market Price, subject to a maximum discount of 20% (or such other percentage or amount as may be prescribed or permitted for the time being by the SGX-ST) to be approved by shareholders at a general meeting in a separate resolution. Options which are fixed at the Market Price may be exercised after the first anniversary of the date of grant of that option while options exercisable at a discount to the Market Price may be exercised after the second anniversary from the date of grant of the option. The option period for options granted to employees (including executive directors who are not controlling shareholders) is 10 years from the relevant date of grant. The option period for options granted to non-executive directors is 5 years from the relevant date of grant.

As at 31 December 2014, there have been no options granted under the Scheme.

III ACCOUNTABILITY AND AUDIT

(Principles 10, 11, 12 and 13)

Audit Committee

The AC comprises three Independent Non-Executive Directors:

Mr. Cheung Hok Fung, Alexander (Chairman)

Mr. Chia Seng Hee, Jack

Mr. Ning Li

The principal responsibility of the AC is to assist the Board in maintaining a high standard of corporate governance, with a focus principally on assisting the Board in fulfilling its duties by providing an independent and objective review of the financial process, internal controls and the audit function.

The AC has explicit authority to investigate any matter within its terms of reference. The AC also has full access to, and the co-operation of, Management, as well as full discretion to invite any Director to attend its meetings. The AC is equipped with reasonable resources to enable it to discharge its functions.

The duties and responsibilities of the AC include:

- reviewing, with the external auditors, the audit plan, including the nature and scope of the audit before the audit commences, their evaluation of the system of internal controls, audit report, management letter and Management's response;
- ensuring co-ordination where more than one audit firm is involved;
- reviewing the quarterly and annual financial statements of the Company before submission to the Board for approval;
- reviewing the financial statements of the Company, the consolidated statement of changes in equity and consolidated statement of comprehensive income, before approval by the Board;
- discussing problems and concerns, if any, arising from the quarterly and final audits, in consultation with the external auditors and the internal auditors where necessary;
- meeting with the external auditors and the internal auditors at least annually, without attendance of Management, to discuss any problems and concerns the auditors may have;
- reviewing the assistance provided by Management to the external auditors;
- reviewing annually the scope and results of the audit and its cost effectiveness as well as the independence and objectivity of the external auditors;
- where the auditors also provide non-audit services to the Company, reviewing the nature and extent of such services
 in order to balance the maintenance of objectivity and value for money, and to ensure that the independence of the
 auditors would not be compromised;
- reviewing the internal audit programme (including reviewing the procedures implemented by the Group to ensure that
 all requisite licences and approvals are obtained prior to commencement of the appropriate phases of projects where
 relevant, as well as ensuring that such procedures are adequate) and to ensure co-ordination between the internal
 and external auditors and Management;
- reviewing the scope and results of the internal audit procedures;
- reviewing and assessing the adequacy of the Company's internal financial controls, operational and compliance controls as well as risk management policies and systems;
- reviewing and discussing with the external auditors any suspected fraud or irregularity, or suspected infringement
 of any law, rules or regulations, which has or is likely to have a material impact on the Group's operating results or
 financial position, and Management's response to such an occurrence;

27

CORPORATE GOVERNANCE REPORT (cont'd)

III ACCOUNTABILITY AND AUDIT (cont'd)

- reviewing arrangements by which staff of the Company or of the Group may, in confidence, raise concerns about
 possible improprieties in matters of financial reporting or any other matters and to conduct an independent
 investigation of such matters for appropriate follow-up action (the "Whistle-blowing Policy");
- investigating any matter within its terms of reference, with full access to and co-operation from Management and full
 discretion to invite any director or executive officer to attend its meetings, and reasonable resources to enable it to
 discharge its functions properly;
- reviewing interested person transactions (IPTs) falling within the scope of the SGX-ST Listing Manual and potential conflicts of interest, if any;
- undertaking such other reviews and projects as may be requested by the Board and reporting to the Board its findings from time to time on matters arising and requiring the attention of the AC;
- undertaking such other functions and duties as may be required by relevant legislation or the Listing Manual, and by such amendments made thereto from time to time;
- considering the appointment/re-appointment of the external auditors, the audit fee and matters relating to the resignation or dismissal of the auditors; and
- advising the Board on the company's overall risk tolerance and strategy.

To ensure compliance with the revised Code, the AC intends to:

- work with the Board to establish written policies to ensure compliance with legislative and regulatory requirements where appropriate;
- work with the Board to draft a risk matrix to document risk impact, risk response, and follow-up;
- implement measures to keep abreast of changes to accounting standards and issues which have a direct impact on financial statements:
- constantly review the Management's and internal auditors' assessment of fraud risk and hold discussions with the
 external auditors to obtain reasonable assurance that adequate measures were put in place to mitigate fraud risk
 exposure in the Group; and
- periodically review the adequacy of the Whistle-blowing Policy instituted by the Group.

The AC met four times during the financial year. At these meetings, Mr. Chiu Hau Shun, Simon, an Executive Director, as well as Mr. Tsang Hung Leung, Alan, the Group Chief Financial Officer⁽²⁾ and/or the Acting Chief Financial Officer, Mr. David Su Cheng, were also in attendance. During the financial year, the AC reviewed the quarterly financial statements prior to approving or recommending to the Board of their release, as applicable. It reviewed the results of audits performed by the internal auditors based on the approved audit plan. The AC also met with the internal and external auditors, without the presence of Management, during the financial year.

Note:-

With effect from 13 August 2014, Mr. Tsang Hung Leung, Alan, has resigned as Chief Financial Officer of the Group and Joint Company Secretary of the Company, and Mr. David Su Cheng has been appointed as Acting Chief Financial Officer of the Group. Please refer to the announcement dated 15 May 2014 for further details.

Internal Controls and Internal Audit

The Board is cognizant of its responsibility for maintaining a sound system of internal controls to safeguard shareholders' investment and the Group's assets and business.

The AC ensures that a review of the effectiveness of the Company's system of internal controls, including financial, operational and compliance controls, and risk management, is conducted at least annually. The Internal Audit function carries out (among others) reviews and internal control advisory activities aligned to the key risks in the Group's business, and reports directly to the Chairman of the AC on audit matters. This provides independent assurance to the AC on the adequacy and effectiveness of the risk management, financial reporting processes, and internal control and compliance systems. The internal auditors' scope of work will be reviewed by the AC, and the resulting report issued by the internal auditors will be reviewed in detail by the AC in conjunction with Management.

For the purposes of compliance with the Code, the Board would obtain assurance from the Chief Executive Officer and Chief Financial Officer that the Group's financial records have been properly maintained and the financial statements give a true and fair view of the company's operations and finances, and an effective risk management and internal controls system has been put in place.

Based on the existing framework of financial, operational and compliance controls established and the reviews conducted by Management and the internal and external auditors, the Board opines, with the concurrence of the AC, that there were adequate internal controls and risk management processes in place within the Group addressing material financial, operational and compliance risks to meet the needs of the Group, taking into account the nature and scope of its operations.

28

III ACCOUNTABILITY AND AUDIT (cont'd)

The system of internal control and risk management established by Management provides reasonable, but not absolute, assurance that the Group will not be adversely affected by any event that can be reasonably foreseen as it strives to achieve its business objectives. However, the Board also notes that no system of internal controls and risk management can provide absolute assurance in this regard, or absolute assurance against poor judgement in decision making, human error, losses, fraud or other irregularities.

During the year under review, the aggregate amount of fees paid to:

- (a) RSM Nelson Wheeler amounted to HK\$1,621,000, with the fees paid for its provision of audit and non-audit services amounting to HK\$1,000,000 and HK\$621,000 respectively; and
- (b) RSM Chio Lim LLP amounted to S\$80,000, with the fees paid for its provision of audit and non-audit services amounting to S\$80,000 and nil respectively.

The AC has undertaken a review of all non-audit services provided by RSM Nelson Wheeler and RSM Chio Lim LLP and they would not, in the AC's opinion, affect the independence of either RSM Nelson Wheeler or RSM Chio Lim LLP.

The Board of Directors and the Audit Committee, having reviewed the adequacy of the resources and experience of RSM Nelson Wheeler and RSM Chio Lim LLP, the audit engagement partners assigned to the audit, their other audit engagements, the size and complexity of the Group, and the number and experience of supervisory and professional staff assigned to the audit, were satisfied that the Group had complied with Rules 712 and 716 of the Listing Manual.

Whistle-Blowing Policy

The Group is committed to a high standard of compliance with the relevant statutory and regulatory requirements relating to, inter alia, accounting and financial reporting, internal controls, disclosure controls and procedures and corporate governance. The AC has reviewed the adequacy of the Whistle-Blowing Policy adopted and implemented by the Group which provides employees and external parties with official and accessible channels to promote responsible and secure whistle-blowing without fear of adverse consequences. All whistle-blower complaints shall at first instance be reviewed by the internal audit committee (the "IAC") of the Company, which will then decide on the cases to be escalated to the AC. The AC shall review all whistle-blower complaints directed from the IAC at its quarterly meetings to ensure independent and thorough investigation and adequate follow-up. The AC shall then present the matters under their purview and recommendations to the Board for its review and further action.

IV. COMMUNICATION WITH SHAREHOLDERS

(Principle 15 of the Code)

Adequate communication with Shareholders

It is the Company's policy to keep shareholders informed on a timely basis, through different media, of all major developments relating to the Company, in line with the disclosure obligations of the Company under the Listing Manual. Pursuant to this, a comprehensive investor relations policy will be put in place to ensure the Company's shareholders have ready access to pertinent information and are notified of any significant developments concerning the Group.

The Company makes timely disclosures on any new material information to the SGX-ST, and material and price sensitive information is always released via SGXNET. Information on shareholders' meetings is disseminated through notices published in newspapers, as well as through reports or circulars sent to all registered shareholders. These filings and notices are also posted on the Investor Relations ("IR") section of the Company's website immediately, so investors are made aware of business and strategic developments on a timely and consistent basis. The IR section is the key resource of information for the investment community. In addition to the quarterly financial results materials, it contains additional investor related information, including annual reports, research reports, factsheets and contact details for investor queries.

The Company encourages attendance, participation and voting by shareholders at the Company's annual general meetings and special general meetings, at which they are allowed to vote in person or in abstentia. Shareholders will be afforded adequate opportunities to communicate their views on matters relating to the Company. All members of the Board, including the chairpersons of the AC, NC and RC and the external auditors will be available during the Annual General Meeting to address any relevant queries from shareholders.

29

CORPORATE GOVERNANCE REPORT (cont'd)

V. DEALINGS IN SECURITIES

The Company has adopted an internal code of practice for securities transactions by all Directors and designated employees, in compliance with Rule 1207(19) of the Listing Manual.

Under the above-mentioned Rule, Directors and designated employees must refrain from dealing in the listed securities of the Company on short-term considerations and when they are in possession of unpublished price-sensitive information in relation to the Company and/or its subsidiaries or associated companies. Directors and designated employees are also not to deal in the Company's securities during the period commencing two weeks before the announcement of the Company's financial statements for each of the first three quarters of its financial year, or one month before the announcement of the Company's full financial year results, as the case may be, and ending on the day of the announcement of the relevant results.

VI. MATERIAL CONTRACTS

There were no material contracts (including loans) of the Company or its subsidiaries involving the interests of the Chief Executive Officer, directors or controlling shareholders which subsisted at the end of the financial year or have been entered into since the end of the previous financial year.

VII. RISK MANAGEMENT

Management regularly reviews the Group's business and operational activities to identify areas of significant business risks as well as take appropriate measures to control and mitigate these risks. Management also reviews all significant control policies and procedures and highlights all significant matters to the Directors and the AC.

To supplement the Group's risk management capabilities, the Group has implemented and adopted a risk matrix to identify and document the impact of particular risks and the Group's responses. All risk assessment and control issues documented in the risk matrix will be communicated to Management and Group employees.

VIII. INTERESTED PERSON TRANSACTIONS

The Group has adopted an internal policy in respect of any transactions with interested persons and established procedures for the review and approval of such transactions.

All interested person transactions will be properly documented and submitted to the AC for quarterly review to ensure that they are carried out on an arm's length basis, on normal commercial terms and will not be prejudicial to the interests of the shareholders.

There were no significant interested person transactions during the financial year ended 31 December 2014.

IX. USE OF PROCEEDS RAISED FROM INITIAL PUBLIC OFFERING OF THE COMPANY

The Company has raised S\$22.4 million or approximately HK\$115.4 million¹ from its initial public offering ("**IPO**") through issuance of 88 million new shares at S\$0.23 each on 23 June 2008.

As at the date of the Annual Report, the total net proceeds of HK\$92.7 million² (after deducting IPO expenses as disclosed on page 35 of the Company's Prospectus dated 11 June 2008) were utilised as follows:

Purpose of utilisation ²	Amount Allocated HK\$ (million)	Total Amount utilised HK\$ (million)	Balance HK\$ (million)
Plant, Machinery and production facilities	45.6	45.6	-
Research and development	11.4	11.4	-
Sales and marketing network	5.7	5.7	-
General working capital ³	30.0	30.0	-
Total	92.7	92.7	-

- The amount is calculated based on a conversion rate of S\$1 : HK\$5.70.
- The reallocation of total net proceeds for the following purposes was in accordance with the stated use as announced on 15 July 2010.
- 3 The entire amount utilized as general working capital was in respect of payment made to suppliers.

30

FINANCIAL STATEMENTS

STATEMENT BY DIRECTORS

FOR THE YEAR ENDED 31 DECEMBER 2014

In the opinion of the Directors,

- (a) the accompanying consolidated financial statements of the Group and the statement of financial position of the Company together with the notes thereon as set out on pages 34 to 67, are drawn up so as to give a true and fair view of the state of affairs of the Group and of the Company as at 31 December 2014 and the results, changes in equity and cash flows of the Group for the financial year then ended; and
- (b) at the date of this statement, there are reasonable grounds to believe that the Company will be able to pay its debts as and when they fall due.
- (c) subsequent developments

There are no significant developments subsequent to the release of the Group and the Company's preliminary financial statements, as announced on 26 February 2015, which would materially affect the Group and Company's operating and financial performance as of the date of this report.

On behalf of the Directors

32

COMBINE WILL INTERNATIONAL HOLDINGS LIMITED Tam Jo Tak, Dominic Executive Chairman and Chief Executive Officer Chiu Hau Shun, Simon Executive Director

2 April 2015

INDEPENDENT AUDITORS' REPORT

TO THE SHAREHOLDERS OF COMBINE WILL INTERNATIONAL HOLDINGS LIMITED

(Incorporated in the Cayman Islands with limited liability)

We have audited the consolidated financial statements of Combine Will International Holdings Limited (the "Company") and its subsidiaries (collectively referred to as the "Group") set out on pages 34 to 67, which comprise the statements of financial position of the Group and the Company as at 31 December 2014, and the consolidated statement of profit or loss, consolidated statement of profit or loss and other comprehensive income, consolidated statement of changes in equity and consolidated statement of cash flows for the year then ended, and a summary of significant accounting policies and other explanatory information.

Management's responsibility for the consolidated financial statements

Management is responsible for the preparation of consolidated financial statements that give a true and fair view in accordance with International Financial Reporting Standards, and for such internal control as management determines is necessary to enable the preparation of consolidated financial statements that are free from material misstatement, whether due to fraud or error.

Auditors' responsibility

Our responsibility is to express an opinion on these consolidated financial statements based on our audit and to report our opinion solely to you, as a body, and for no other purpose. We do not assume responsibility towards or accept liability to any other person for the contents of this report. We conducted our audit in accordance with International Standards on Auditing. Those standards require that we comply with ethical requirements and plan and perform the audit to obtain reasonable assurance about whether the consolidated financial statements are free from material misstatement.

An audit involves performing procedures to obtain audit evidence about the amounts and disclosures in the consolidated financial statements. The procedures selected depend on the auditors' judgement, including the assessment of the risks of material misstatement of the consolidated financial statements, whether due to fraud or error. In making those risk assessments, the auditors consider internal control relevant to the entity's preparation of consolidated financial statements that give a true and fair view in order to design audit procedures that are appropriate in the circumstances, but not for the purpose of expressing an opinion on the effectiveness of the entity's internal control. An audit also includes evaluating the appropriateness of accounting policies used and the reasonableness of accounting estimates made by management, as well as evaluating the overall presentation of the consolidated financial statements.

We believe that the audit evidence we have obtained is sufficient and appropriate to provide a basis for our audit opinion.

Opinion

In our opinion, the consolidated financial statements give a true and fair view of the financial position of the Company and of the Group as at 31 December 2014, and of the Group's financial performance and cash flows for the year then ended in accordance with International Financial Reporting Standards.

RSM Nelson Wheeler

Hong Kong

Certified Public Accountants

RSM Chio Lim LLP Public Accountants and Chartered Accountants Singapore

2 April 2015 2 April 2015

33

CONSOLIDATED STATEMENT OF PROFIT OR LOSS

FOR THE YEAR ENDED 31 DECEMBER 2014

	Note	2014 HK\$'000	2013 HK\$'000
Revenue	8	2,068,137	1,420,040
Cost of sales		(1,900,339)	(1,341,184)
Out on a supfit		407 700	70.050
Gross profit Other income	9	167,798	78,856
	9	43,822	65,503
Selling and distribution expenses		(25,123)	(26,118)
Administrative expenses		(144,883)	(89,706)
Profit from operations		41,614	28,535
Finance costs	10	(18,964)	(23,039)
Profit before tax		22,650	5,496
Income tax expense	11	(4,040)	(3,884)
Profit for the year, net of tax	12	18,610	1,612
Due file for all a consequent with the last a			
Profit for the year attributable to:		18,642	7,265
Owners of the Company		,	*
Non-controlling interests		(32)	(5,653)
		18,610	1,612
Basic earnings per share (HK cents)	15	56.84	22.15

34

CONSOLIDATED STATEMENT OF PROFIT OR LOSS AND OTHER COMPREHENSIVE INCOME

FOR THE YEAR ENDED 31 DECEMBER 2014

	2014 HK\$'000	2013 HK\$'000
Profit for the year, net of tax	18,610	1,612
Other comprehensive income:		
Items that may be reclassified to profit or loss:		
Exchange differences on translating foreign operations	(5,241)	10,907
Other comprehensive income for the year, net of tax	(5,241)	10,907
Total comprehensive income for the year	13,369	12,519
Total comprehensive income for the year attributable to:		
Owners of the Company	13,401	17,994
Non-controlling interests	(32)	(5,475)
	13,369	12,519

STATEMENTS OF FINANCIAL POSITION

AT 31 DECEMBER 2014

		G	roup	Cor	npany
	Note	2014	2013	2014	2013
		HK\$'000	HK\$'000	HK\$'000	HK\$'000
ASSETS					
Non-current assets					
Property, plant and equipment	16	246,865	260,721	-	-
Investments in subsidiaries	17	-	-	461,263	461,263
Goodwill	18	2,417	2,417	-	-
Available-for-sale financial assets	19	-	- -		-
Total non-current assets		249,282	263,138	461,263	461,263
Current assets					
Current tax assets		4,429	8,425	-	-
Inventories	20	557,146	510,790	-	-
Trade and bills receivables	21	408,293	365,772	-	-
Prepayments, deposits and other receivables	22	205,758	199,456	-	-
Pledged bank deposits	23	303,601	763,193	-	-
Bank and cash balances	23	53,860	67,458	109	109
Total current assets		1,533,087	1,915,094	109	109
Total assets		1,782,369	2,178,232	461,372	461,372
LIABILITIES AND EQUITY					
Non-current liabilities					
Long-term borrowings	24	18,367	47,761	-	-
Deferred tax liabilities	25	3,140	3,140	<u> </u>	
Total non-current liabilities		21,507	50,901		
Current liabilities					
Current tax liabilities		11,683	18,496	-	-
Trade and bills payables	26	335,990	234,232	-	-
Accruals and other payables	27	155,723	121,032	-	-
Term loans	28	297,500	747,500	-	-
Short-term borrowings	29	254,590	297,418	-	-
Long-term borrowings	24	29,443	46,089	<u> </u>	
Total current liabilities		1,084,929	1,464,767		
Total liabilities		1,106,436	1,515,668	<u> </u>	
Equity attributable to owners of the Company					
Share capital	30	246,000	246,000	246,000	246,000
Reserves	31	417,485	404,084	215,372	215,372
		662 AOE	6EU 004	A64 270	461 970
Non-controlling interests		663,485 12,448	650,084 12,480	461,372 -	461,372 -
-			<u> </u>		
Total equity		675,933	662,564	461,372	461,372
Total liabilities and equity		1,782,369	2,178,232	461,372	461,372

36

CONSOLIDATED STATEMENT OF CHANGES IN EQUITY

FOR THE YEAR ENDED 31 DECEMBER 2014

	Attributable to owners of the Company							
	Share capital	Share premium HK\$'000	Statutory reserves (note) HK\$'000	Foreign currency translation reserve	Retained earnings HK\$'000	Total HK\$'000	Non- controlling interests HK\$'000	Total equity HK\$'000
At 1 January 2013	246,000	26,488	2,033	58,997	298,572	632,090	17,955	650,045
Total comprehensive income for the year				10,729	7,265	17,994	(5,475)	12,519
Changes in equity for the year				10,729	7,265	17,994	(5,475)	12,519
At 31 December 2013 and 1 January 2014	246,000	26,488	2,033	69,726	305,837	650,084	12,480	662,564
Total comprehensive income for the year				(5,241)	18,642	13,401	(32)	13,369
Changes in equity for the year				(5,241)	18,642	13,401	(32)	13,369
At 31 December 2014	246,000	26,488	2,033	64,485	324,479	663,485	12,448	675,933

Note:

In accordance with the relevant regulations in the People's Republic of China (the "PRC"), the subsidiaries of the Group established in the PRC are required to transfer a certain percentage of the profit after tax, if any, to a statutory reserve until the reserve balance reaches 50% of the registered capital. Subject to certain restrictions as set out in the relevant PRC regulations, the statutory reserve which is not available for appropriation may be used to offset the accumulated losses, if any, of the subsidiaries.

37

CONSOLIDATED STATEMENT OF CASH FLOWS

FOR THE YEAR ENDED 31 DECEMBER 2014

CASH FLOWS FROM OPERATING ACTIVITIES Profit before tax 22,650 5,496 Adjustments for: 59,050 50,667 Loss/(gain) on disposals of property, plant and equipment 10,490 (20,505) Interest income (10,294) (13,780) Finance costs 18,964 23,039 Operating profit before working capital changes 100,860 44,917 Increase in inventories (46,356) (7,789) Increases in inventories (46,356) (7,789) Increase in inventories (42,521) (28,610) Increase in trade and bills receivables (6,302) (21,215) Increase in trade and bills payables 101,758 79,098 Increase in trade and bills payables 101,758 79,098 Increase in prepayments, deposits and other payables 142,130 53,518 Increase in trade and bills payables 114,2130 53,518 Interest spaid (8,867) (10,110) Net cash generated from operating activities 116,309 20,369 CASH FLOWS FROM INVESTING ACTIVITIES 10,2		Note	2014 HK\$'000	2013 HK\$'000
Profit before tax				
Adjustments for: 59,050 50,667 Loss/(gair) on disposals of property, plant and equipment Interest income 10,490 (20,505) Interest income (10,294) (13,780) Finance costs 18,964 23,039 Operating profit before working capital changes 100,860 44,917 Increase in inventories (46,356) (7,719) Increase in trade and bills receivables (42,521) (28,610) Increase in trade and bills payables (6,302) (21,215) Increase in trade and bills payables 101,758 79,098 Increase/(decrease) in accruals and other payables 34,691 (12,953) Increase/(decrease) in accruals and other payables 34,691 (12,953) Interest paid (13,964) (23,039) Income taxes paid (6,857) (10,110) Net cash generated from operating activities 116,309 20,369 CASH FLOWS FROM INVESTING ACTIVITIES 10,294 13,780 Decrease/(increase) in pledged bank deposits 459,592 (753,650) Proceeds from disposal of property, plant and equipment (58,			00.050	F 400
Depreciation S9,050 50,667 Loss/(gain) on disposals of property, plant and equipment 10,490 (20,505) Interest income (10,294) (13,780) Finance costs 18,964 23,039 Operating profit before working capital changes 100,860 44,917 Increase in inventories (46,366) (7,719) Increase in trade and bills receivables (42,521) (28,610) Increase in prepayments, deposits and other receivables (6,302) (21,215) Increase in trade and bills payables 101,758 79,098 Increase in trade and bills payables 101,758 79,098 Increase in deposition 142,130 53,518 Interest paid (18,964) (23,039) Income taxes paid (6,857) (10,1110) Net cash generated from operating activities 116,309 20,369 CASH FLOWS FROM INVESTING ACTIVITIES Decrease/(increase) in pledged bank deposits 459,592 (753,650) Purchases of property, plant and equipment (58,061) (29,438) Proceeds from disposal of property, plant and equipment 4,506 23,825 Interest received 10,294 13,780 Net cash generated from/(used in) investing activities 416,331 (745,483) CASH FLOWS FROM FINANCING ACTIVITIES Inception of terms loans - 747,500 Repayment of long-term borrowings (46,040) (47,250) Repayment of term loans - 747,500 Repayment of term loans - 740,653 Net cash (used in)/generated from financing activities (538,868) 740,653			22,650	5,496
Loss/(gain) on disposals of property, plant and equipment 10,490 (20,505) Interest income (10,294) (13,780) (13,780) Finance costs 18,964 23,039 (23,039) (23,039) (23,039) (23,039) (23,039) (23,039) (23,039) (23,039) (23,039) (23,039) (23,039) (23,039) (23,039) (23,039) (23,039) (23,039) (24,251) (28,610) (•		50.050	F0 CC7
Interest income (10,294) (13,780) Finance costs 18,964 23,039 Coperating profit before working capital changes 100,860 44,917 Increase in inventories (46,356) (7,719) Increase in trade and bills receivables (42,521) (28,610) Increase in trade and bills receivables (6,302) (21,215) Increase in trade and bills payables 101,758 79,098 Increase in trade and bills payables 101,758 79,098 Increase/(decrease) in accruals and other payables 34,691 (12,953) Increase/(decrease) in accruals and other payables 34,691 (12,953) Interest paid (18,964) (23,039) Income taxes paid (6,857) (10,110) Net cash generated from operating activities 116,309 20,369 CASH FLOWS FROM INVESTING ACTIVITIES Decrease/(increase) in pledged bank deposits 459,592 (753,650) Purchases of property, plant and equipment (58,061) (29,438) Proceeds from disposal of property, plant and equipment 4,506 23,825 Interest received 10,294 13,780 Net cash generated from/(used in) investing activities 416,331 (745,483) CASH FLOWS FROM FINANCING ACTIVITIES Inception of terms loans - 747,500 Repayment of long-term borrowings (46,040) (47,250) Repayment of term loans - 747,500 Repayment of term loans (45,000) - (45,000) - (45,000) Net (repayment)/advance of trust receipt and import loans (42,828) 40,403 Net cash (used in)/generated from financing activities (538,868) 740,653	•		•	·
Finance costs 18,964 23,039 Operating profit before working capital changes 100,860 44,917 Increase in inventories (46,556) (7,719) Increase in trade and bills receivables (6,302) (21,215) Increase in prepayments, deposits and other receivables (6,302) (21,215) Increase in trade and bills payables 101,758 79,098 Increase/(decrease) in accruels and other payables 34,691 (12,953) Cash generated from operations 142,130 53,518 Interest paid (18,964) (23,039) Increase paid (6,857) (10,110) Net cash generated from operating activities 116,309 20,369 CASH FLOWS FROM INVESTING ACTIVITIES Total Control Con			*	
Operating profit before working capital changes 100,860 44,917 Increase in inventories (46,356) (7,719) Increase in trade and bills receivables (42,521) (28,610) Increase in prepayments, deposits and other receivables (6,302) (21,215) Increase in trade and bills payables 101,758 79,098 Increase/(decrease) in accruals and other payables 34,691 (12,953) Cash generated from operations 142,130 53,518 Interest paid (18,964) (23,039) Income taxes paid (6,857) (10,110) Net cash generated from operating activities 116,309 20,369 CASH FLOWS FROM INVESTING ACTIVITIES 20,369 20,369 CASH FLOWS FROM INVESTING ACTIVITIES 459,592 (753,650) Purchases of property, plant and equipment (58,061) (29,438) Proceeds from disposal of property, plant and equipment 4,506 23,825 Interest received 10,294 13,780 Net cash generated from/(used in) investing activities 416,331 (745,483) CASH FLOWS FROM FINANCING ACTIVITIE				
Increase in inventories (46,356) (7,719) Increase in trade and bills receivables (42,521) (28,610) Increase in prepayments, deposits and other receivables (6,302) (21,215) Increase in trade and bills payables 101,758 79,098 Increase/(decrease) in accruals and other payables 34,691 (12,953) Increase in trade and bills payables 101,758 79,098 Increase/(decrease) in accruals and other payables 34,691 (12,953) Increase in trade and bills payables 116,309 34,691 (12,953) Increase/(decrease) in accruals and other payables 34,691 (12,953) Increase and increase payables 116,309 20,369 Increase and increase payables 116,309 20,369 CASH FLOWS FROM INVESTING ACTIVITIES Decrease/(increase) in pledged bank deposits 459,592 (753,650) Purchases of property, plant and equipment (58,061) (29,438) Proceeds from disposal of property, plant and equipment 4,506 23,825 Interest received 10,294 13,780 Net cash generated from/(used in) investing activities 416,331 (745,483) CASH FLOWS FROM FINANCING ACTIVITIES Inception of terms loans 747,500 Repayment of long-term borrowings (46,040) (47,250) Repayment of term loans (450,000) - Net (repayment)/advance of trust receipt and import loans (450,000) - Net (repayment)/advance of trust receipt and import loans (42,828) 40,403 Net cash (used in)/generated from financing activities (538,868) 740,653	Finance costs	_	10,904	23,039
Increase in trade and bills receivables	Operating profit before working capital changes		100,860	44,917
Increase in prepayments, deposits and other receivables (6,302) (21,215)	Increase in inventories		(46,356)	(7,719)
Increase in trade and bills payables 101,758 79,098 Increase/(decrease) in accruals and other payables 34,691 (12,953) Cash generated from operations 142,130 53,518 Interest paid (18,964) (23,039) Income taxes paid (6,857) (10,110) Net cash generated from operating activities 116,309 20,369 CASH FLOWS FROM INVESTING ACTIVITIES Decrease/(increase) in pledged bank deposits 459,592 (753,650) Purchases of property, plant and equipment (58,061) (29,438) Proceeds from disposal of property, plant and equipment 4,506 23,825 Interest received 10,294 13,780 CASH FLOWS FROM FINANCING ACTIVITIES Inception of terms loans - 747,500 Repayment of long-term borrowings (46,040) (47,250) Repayment of term loans (450,000) - Net (repayment)/advance of trust receipt and import loans (42,828) 40,403 Net cash (used in)/generated from financing activities (538,868) 740,653	Increase in trade and bills receivables		(42,521)	(28,610)
Cash generated from operations 142,130 53,518 Interest paid (18,964) (23,039) Income taxes paid (6,857) (10,110) Net cash generated from operating activities 116,309 20,369 CASH FLOWS FROM INVESTING ACTIVITIES The contract of the contract	Increase in prepayments, deposits and other receivables		(6,302)	(21,215)
Cash generated from operations 142,130 53,518 Interest paid (18,964) (23,039) Income taxes paid (6,857) (10,110) Net cash generated from operating activities 116,309 20,369 CASH FLOWS FROM INVESTING ACTIVITIES Secrease/(increase) in pledged bank deposits 459,592 (753,650) Purchases of property, plant and equipment (58,061) (29,438) Proceeds from disposal of property, plant and equipment 4,506 23,825 Interest received 10,294 13,780 Net cash generated from/(used in) investing activities 416,331 (745,483) CASH FLOWS FROM FINANCING ACTIVITIES Inception of terms loans - 747,500 Repayment of long-term borrowings (46,040) (47,250) Repayment of term loans (450,000) - Net (repayment)/advance of trust receipt and import loans (42,828) 40,403 Net cash (used in)/generated from financing activities (538,868) 740,653	Increase in trade and bills payables		101,758	79,098
Interest paid (18,964) (23,039) Income taxes paid (6,857) (10,110) Net cash generated from operating activities 116,309 20,369 CASH FLOWS FROM INVESTING ACTIVITIES Decrease/(increase) in pledged bank deposits 459,592 (753,650) Purchases of property, plant and equipment (58,061) (29,438) Proceeds from disposal of property, plant and equipment 4,506 23,825 Interest received 10,294 13,780 Net cash generated from/(used in) investing activities 416,331 (745,483) CASH FLOWS FROM FINANCING ACTIVITIES Inception of terms loans - 747,500 Repayment of long-term borrowings (46,040) (47,250) Repayment of term loans (450,000) - Net (repayment)/advance of trust receipt and import loans (42,828) 40,403 Net cash (used in)/generated from financing activities (538,868) 740,653	Increase/(decrease) in accruals and other payables		34,691	(12,953)
Interest paid (18,964) (23,039) Income taxes paid (6,857) (10,110) Net cash generated from operating activities 116,309 20,369 CASH FLOWS FROM INVESTING ACTIVITIES Decrease/(increase) in pledged bank deposits 459,592 (753,650) Purchases of property, plant and equipment (58,061) (29,438) Proceeds from disposal of property, plant and equipment 4,506 23,825 Interest received 10,294 13,780 Net cash generated from/(used in) investing activities 416,331 (745,483) CASH FLOWS FROM FINANCING ACTIVITIES Inception of terms loans - 747,500 Repayment of long-term borrowings (46,040) (47,250) Repayment of term loans (450,000) - Net (repayment)/advance of trust receipt and import loans (42,828) 40,403 Net cash (used in)/generated from financing activities (538,868) 740,653	Cook governed from an existing		140 120	E0 E10
Income taxes paid (6,857) (10,110) Net cash generated from operating activities 116,309 20,369 CASH FLOWS FROM INVESTING ACTIVITIES Decrease/(increase) in pledged bank deposits 459,592 (753,650) Purchases of property, plant and equipment (58,061) (29,438) Proceeds from disposal of property, plant and equipment 4,506 23,825 Interest received 10,294 13,780 Net cash generated from/(used in) investing activities 416,331 (745,483) CASH FLOWS FROM FINANCING ACTIVITIES Inception of terms loans - 747,500 Repayment of long-term borrowings (46,040) (47,250) Repayment of term loans (450,000) - Net (repayment)/advance of trust receipt and import loans (42,828) 40,403 Net cash (used in)/generated from financing activities (538,868) 740,653	•		•	· ·
Net cash generated from operating activities 116,309 20,369 CASH FLOWS FROM INVESTING ACTIVITIES Decrease/(increase) in pledged bank deposits 459,592 (753,650) Purchases of property, plant and equipment (58,061) (29,438) Proceeds from disposal of property, plant and equipment 4,506 23,825 Interest received 10,294 13,780 Net cash generated from/(used in) investing activities 416,331 (745,483) CASH FLOWS FROM FINANCING ACTIVITIES Inception of terms loans - 747,500 Repayment of long-term borrowings (46,040) (47,250) Repayment of term loans (450,000) - Net (repayment)/advance of trust receipt and import loans (42,828) 40,403 Net cash (used in)/generated from financing activities (538,868) 740,653	·			1
CASH FLOWS FROM INVESTING ACTIVITIES Decrease/(increase) in pledged bank deposits 459,592 (753,650) Purchases of property, plant and equipment (58,061) (29,438) Proceeds from disposal of property, plant and equipment 4,506 23,825 Interest received 10,294 13,780 Net cash generated from/(used in) investing activities 416,331 (745,483) CASH FLOWS FROM FINANCING ACTIVITIES Inception of terms loans - 747,500 Repayment of long-term borrowings (46,040) (47,250) Repayment of term loans (450,000) - Net (repayment)/advance of trust receipt and import loans (42,828) 40,403 Net cash (used in)/generated from financing activities (538,868) 740,653	income taxes paid		(0,007)	(10,110)
Decrease/(increase) in pledged bank deposits Purchases of property, plant and equipment Proceeds from disposal of property, plant and equipment Interest received Net cash generated from/(used in) investing activities CASH FLOWS FROM FINANCING ACTIVITIES Inception of terms loans Repayment of long-term borrowings Repayment of term loans Net (repayment)/advance of trust receipt and import loans Net cash (used in)/generated from financing activities (753,650) (29,438) (29,438) 4,506 23,825 Interest received 10,294 113,780 146,331 (745,483) 747,500 146,040) 147,250) 146,040) 147,250) 146,040) 147,250) 142,828) 144,0403	Net cash generated from operating activities	_	116,309	20,369
Purchases of property, plant and equipment Proceeds from disposal of property, plant and equipment Interest received Proceeds from disposal of property, plant and equipment Interest received Proceeds from disposal of property, plant and equipment Interest received Proceeds from disposal of property, plant and equipment Interest received Proceeds from disposal of property, plant and equipment Interest received Proceeds from disposal of property, plant and equipment Interest received Proceeds from disposal of property, plant and equipment Interest received Proceeds from disposal of property, plant and equipment Interest received Proceeds from financing activities Proceeds from disposal of property, plant and equipment Interest received Proceeds from financing activities Proceeds from disposal of property, plant and equipment Interest received Proceeds from financing activities Proceeds from disposal of property, plant and equipment Interest received Proceeds from disposal of property, plant and equipment Interest received Proceeds from disposal of property and equipment Interest received Inte	CASH FLOWS FROM INVESTING ACTIVITIES			
Proceeds from disposal of property, plant and equipment Interest received 10,294 13,780 13,780 Net cash generated from/(used in) investing activities 416,331 (745,483) CASH FLOWS FROM FINANCING ACTIVITIES Inception of terms loans - 747,500 Repayment of long-term borrowings (46,040) (47,250) Repayment of term loans (450,000) - Net (repayment)/advance of trust receipt and import loans (42,828) 40,403 Net cash (used in)/generated from financing activities (538,868) 740,653	Decrease/(increase) in pledged bank deposits		459,592	(753,650)
Interest received10,29413,780Net cash generated from/(used in) investing activities416,331(745,483)CASH FLOWS FROM FINANCING ACTIVITIESInception of terms loans-747,500Repayment of long-term borrowings(46,040)(47,250)Repayment of term loans(450,000)-Net (repayment)/advance of trust receipt and import loans(42,828)40,403Net cash (used in)/generated from financing activities(538,868)740,653	Purchases of property, plant and equipment		(58,061)	(29,438)
Net cash generated from/(used in) investing activities CASH FLOWS FROM FINANCING ACTIVITIES Inception of terms loans Repayment of long-term borrowings (46,040) Repayment of term loans (450,000) Repayment)/advance of trust receipt and import loans (42,828) Net cash (used in)/generated from financing activities (538,868) 740,653	Proceeds from disposal of property, plant and equipment		4,506	23,825
CASH FLOWS FROM FINANCING ACTIVITIES Inception of terms loans Repayment of long-term borrowings (46,040) (47,250) Repayment of term loans (450,000) - Net (repayment)/advance of trust receipt and import loans (42,828) 40,403 Net cash (used in)/generated from financing activities (538,868) 740,653	Interest received		10,294	13,780
Inception of terms loans - 747,500 Repayment of long-term borrowings (46,040) (47,250) Repayment of term loans (450,000) - Net (repayment)/advance of trust receipt and import loans (42,828) 40,403 Net cash (used in)/generated from financing activities (538,868) 740,653	Net cash generated from/(used in) investing activities	_	416,331	(745,483)
Repayment of long-term borrowings (46,040) (47,250) Repayment of term loans (450,000) - Net (repayment)/advance of trust receipt and import loans (42,828) 40,403 Net cash (used in)/generated from financing activities (538,868) 740,653	CASH FLOWS FROM FINANCING ACTIVITIES			
Repayment of term loans Net (repayment)/advance of trust receipt and import loans (450,000) - (42,828) 40,403 Net cash (used in)/generated from financing activities (538,868) 740,653	Inception of terms loans		-	747,500
Net (repayment)/advance of trust receipt and import loans (42,828) 40,403 Net cash (used in)/generated from financing activities (538,868) 740,653	Repayment of long-term borrowings		(46,040)	(47,250)
Net cash (used in)/generated from financing activities (538,868) 740,653	Repayment of term loans		(450,000)	-
	Net (repayment)/advance of trust receipt and import loans	_	(42,828)	40,403
NET (DECREASE)/INCREASE IN CASH AND CASH EQUIVALENTS (6,228) 15,539	Net cash (used in)/generated from financing activities	_	(538,868)	740,653
	NET (DECREASE)/INCREASE IN CASH AND CASH EQUIVALENTS		(6,228)	15,539
Net effect of exchange rate changes on cash and cash equivalents held (7,370) (2,877)	Net effect of exchange rate changes on cash and cash equivalents held		(7,370)	(2,877)
CASH AND CASH EQUIVALENTS AT 1 JANUARY 67,458 54,796	CASH AND CASH EQUIVALENTS AT 1 JANUARY		67,458	54,796
CASH AND CASH EQUIVALENTS AT 31 DECEMBER 32 53,860 67,458	CASH AND CASH EQUIVALENTS AT 31 DECEMBER	32 =	53,860	67,458

38

NOTES TO THE FINANCIAL STATEMENTS

FOR THE YEAR ENDED 31 DECEMBER 2014

1. GENERAL INFORMATION

The Company (Registration No. MC-196613) was incorporated in the Cayman Islands on 8 October 2007 under The Companies Law, Cap. 22 (Law 3 of 1961, as consolidated and revised) of the Cayman Islands as an exempted company with limited liabilities by shares. The address of its registered office is Cricket Square, Hutchins Drive, P.O. Box 2681, Grand Cayman KY1-1111, Cayman Islands. The address of its principal place of business is Xin Cheng District, Heng Li Zhen, Dongguan, Guangdong Province, the PRC. The Company's shares are listed on the Singapore Exchange Securities Trading Limited ("SGX-ST").

The financial statements of the Company and of the Group for the year ended 31 December 2014 were authorised for issue in accordance with a resolution of the directors on the date of the Statement by Directors.

Combine Will International Holdings Limited (the "Company") is an investment holding company. The principal activities of its subsidiaries are set out in note 17 to the financial statements.

In the opinion of management of the Company, as at 31 December 2014, DJKS Holdings Limited, a company incorporated in the British Virgin Islands, is the parent and ultimate parent of the Company.

2. STATEMENT OF COMPLIANCE

The financial statements have been prepared in accordance with International Financial Reporting Standards ("IFRSs"), which include all applicable International Financial Reporting Standards ("IFRS"), and International Accounting Standards ("IAS") and the Interpretations. The Group adopted all of the new and revised standards and interpretations issued by the International Accounting Standards Board that were relevant and effective for its accounting year beginning on 1 January 2014.

(a) Application of new and revised IFRSs

The following standards have been adopted by the Group for the first time for the financial year beginning 1 January 2014:

Amendment to IAS 32, Offsetting financial assets and financial liabilities (issued in December 2011)

This amendment clarifies that the right of set-off must not be contingent on a future event. It must also be legally enforceable for all counterparties in the normal course of business, as well as in the event of default, insolvency or bankruptcy. The amendment also considers settlement mechanisms. The amendment did not have a significant effect on the Group financial statements.

Amendment to IAS 36, Recoverable amount disclosures for non-financial assets (issued in May 2013)

The amendments reduce the circumstances in which the recoverable amount of assets or cash-generating units is required to be disclosed, clarify the disclosures required, and introduce an explicit requirement to disclose the discount rate used in determining impairment (or reversals) where recoverable amount based on fair value less costs of disposal is determined using a present value technique. The amendments do not have an impact on these consolidated financial statements as the recoverable amounts of assets or cash-generating units have been determined on the basis of their value in use.

IFRIC 21, Levies (issued in May 2013)

The Interpretation provides guidance on when a liability to pay a levy imposed by a government should be recognised. The amendments do not have an impact on these consolidated financial statements as the Group is not currently subjected to significant levies.

Amendments to IFRS 3 (Annual Improvements to IFRSs 2010-2012 Cycle, issued in December 2013)

This amendment, applicable prospectively to business combinations for which the acquisition date is on or after 1 July 2014, requires any contingent consideration that is classified as an asset or a liability (i.e. non-equity) to be measured at fair value at each reporting date with changes in fair value recognised in profit or loss. It had no effect on the Group's consolidated financial statements.

Amendments to IFRS 13 (Annual Improvements to IFRSs 2010-2012 Cycle, issued in December 2013)

This amendment to the standard's basis for conclusions only clarifies that the ability to measure certain short-term receivables and payables on an undiscounted basis is retained.

39

FOR THE YEAR ENDED 31 DECEMBER 2014

2. STATEMENT OF COMPLIANCE (CONT'D)

(b) New and revised IFRSs in issue but not yet effective

The Group has not early applied the new and revised IFRSs that have been issued but are not yet effective for the financial year beginning 1 January 2014. Management anticipates that the new and revised IFRSs will be adopted in the Group's consolidated financial statements when they become effective. The Group is in the process of assessing, where applicable, the potential effect of the new and revised IFRSs that will be effective in future periods but is not yet in a position to state whether these new IFRSs would have a material impact on its results of operations and financial position.

List of New and revised IFRSs in issue but not yet effective:

IFRS 9 Financial Instruments¹

IFRS 15 Revenue from Contracts with Customers²

- Effective for annual periods beginning on or after 1 January 2018, with earlier application permitted.
- Effective for annual periods beginning on or after 1 January 2017, with earlier application permitted.

3. SIGNIFICANT ACCOUNTING POLICIES

These financial statements are prepared under the historical cost convention except where the IFRSs require or permit an alternative treatment (such as fair values) as disclosed where appropriate in these financial statements.

The preparation of these financial statements in conformity with IFRSs requires the use of certain key assumptions and critical accounting estimates. It also requires management to exercise its judgement in the process of applying the Group's accounting policies. The areas where assumptions and estimates are significant to these financial statements are disclosed in note 4 to the financial statements.

The significant accounting policies applied in the preparation of these financial statements are set out below.

(a) Consolidation

The consolidated financial statements include the financial statements of the Company and its subsidiaries made up to 31 December. Subsidiaries are entities over which the Group has control. The Group controls an entity when it is exposed, or has rights, to variable returns from its involvement with the entity and has the ability to affect those returns through its power over the entity. The Group has power over an entity when the Group has existing rights that give it the current ability to direct the relevant activities, i.e. activities that significantly affect the entity's returns.

When assessing control, the Group considers its potential voting rights as well as potential voting rights held by other parties. A potential voting right is considered only if the holder has the practical ability to exercise that right.

Subsidiaries are consolidated from the date on which control is transferred to the Group. They are de-consolidated from the date the control ceases.

The gain or loss on the disposal of a subsidiary that results in a loss of control represents the difference between (i) the fair value of the consideration of the sale plus the fair value of any investment retained in that subsidiary and (ii) the Company's share of the net assets of that subsidiary plus any remaining goodwill and any accumulated foreign currency translation reserve relating to that subsidiary.

Intragroup transactions, balances and unrealised profits are eliminated. Unrealised losses are also eliminated unless the transaction provides evidence of an impairment of the asset transferred. Accounting policies of subsidiaries have been changed where necessary to ensure consistency with the policies adopted by the Group.

Non-controlling interests represent the equity in subsidiaries not attributable, directly or indirectly, to the Company. Non-controlling interests are presented in the consolidated statement of financial position and consolidated statement of changes in equity within equity, separately from the equity of the owners of the Company. Non-controlling interests are presented in the consolidated statement of profit or loss and consolidated statement of profit or loss and other comprehensive income as an allocation of profit or loss and total comprehensive income for the year between the non-controlling shareholders and owners of the Company.

Profit or loss and each component of other comprehensive income are attributed to the owners of the Company and to the non-controlling shareholders even if this results in the non-controlling interests having a deficit balance.

40

SIGNIFICANT ACCOUNTING POLICIES (CONT'D)

(a) Consolidation (CONT'D)

Changes in the Company's ownership interest in a subsidiary that do not result in a loss of control are accounted for as equity transactions (i.e. transactions with owners in their capacity as owners). The carrying amounts of the controlling and non-controlling interests are adjusted to reflect the changes in their relative interests in the subsidiary. Any difference between the amount by which the non-controlling interests are adjusted and the fair value of the consideration paid or received is recognised directly in equity and attributed to the owners of the Company.

In the Company's statement of financial position the investments in subsidiaries are stated at cost less allowance for impairment losses. The results of subsidiaries are accounted for by the Company on the basis of dividends received and receivable.

(b) Business combination and goodwill

The acquisition method is used to account for the acquisition of a subsidiary in a business combination. The consideration transferred in a business combination is measured at the acquisition-date fair value of the assets given, equity instruments issued, liabilities incurred and any contingent consideration. Acquisition-related costs are recognised as expenses in the periods in which the costs are incurred and the services are received. Identifiable assets and liabilities of the subsidiary in the acquisition are measured at their acquisition-date fair values.

The excess of the sum of the consideration transferred over the Company's share of the net fair value of the subsidiary's identifiable assets and liabilities is recorded as goodwill. Any excess of the Company's share of the net fair value of the identifiable assets and liabilities over the sum of the consideration transferred is recognised in consolidated profit or loss as a gain on bargain purchase which is attributed to the Company.

The non-controlling interests in the subsidiary are initially measured at the non-controlling shareholders' proportionate share of the net fair value of the subsidiary's identifiable assets and liabilities at the acquisition date. The choice of measurement basis is made separately for each business combination. Other components of non-controlling interests are measured at their acquisition fair values, unless otherwise required by IFRSs.

After initial recognition, goodwill is measured at cost less accumulated impairment losses. For the purpose of impairment testing, goodwill acquired in a business combination is allocated to each of the cash-generating units ("CGUs") or groups of CGUs that is expected to benefit from the synergies of the combination. Each unit or group of units to which the goodwill is allocated represents the lowest level within the entity at which the goodwill is monitored for internal management purposes. Goodwill impairment reviews are undertaken annually or more frequently if events or changes in circumstances indicate a potential impairment. The carrying value of the CGU containing the goodwill is compared to its recoverable amount, which is the higher of value in use and the fair value less costs of disposal. Any impairment is recognised immediately as an expense and is not subsequently reversed.

(c) Foreign currency translation

(i) Functional and presentation currency

Items included in the financial statements of each of the Group's entities are measured using the currency of the primary economic environment in which the entity operates (the "functional currency"). The consolidated financial statements are presented in Hong Kong dollars ("HK\$") which is one of the functional currencies of the principal operating subsidiaries of the Group and the presentation currency of these consolidated financial statements.

(ii) Transactions and balances in each entity's financial statements

Transactions in foreign currencies are translated into the functional currency on initial recognition using the exchange rates prevailing on the transaction dates. Monetary assets and liabilities in foreign currencies are translated at the exchange rates at the end of each reporting period. Gains and losses resulting from this translation policy are recognised in profit or loss.

Non-monetary items that are measured at fair value in foreign currencies are translated using the exchange rates at the dates when the fair values are determined.

When a gain or loss on a non-monetary item is recognised in other comprehensive income, any exchange component of that gain or loss is recognised in other comprehensive income. When a gain or loss on a nonmonetary item is recognised in profit or loss, any exchange component of that gain or loss is recognised in profit or loss.

(iii) Translation on consolidation

The results and financial position of all the Group entities that have a functional currency different from the Company's presentation currency are translated into the Company's presentation currency as follows:

FOR THE YEAR ENDED 31 DECEMBER 2014

3. SIGNIFICANT ACCOUNTING POLICIES (CONT'D)

(c) Foreign currency translation (cont'd)

- Assets and liabilities for each statement of financial position presented are translated at the closing rate at the date of that statement of financial position;
- Income and expenses are translated at average exchange rates for the period (unless this average is not a reasonable approximation of the cumulative effect of the rates prevailing on the transaction dates, in which case income and expenses are translated at the exchange rates on the transaction dates); and
- All resulting exchange differences are recognised in other comprehensive income and accumulated in the foreign currency translation reserve.

On consolidation, exchange differences arising from the translation of monetary items that form part of the net investment in foreign entities and of borrowings are recognised in other comprehensive income and accumulated in the foreign currency translation reserve. When a foreign operation is sold, such exchange differences are reclassified in consolidated profit or loss as part of the gain or loss on disposal.

Goodwill and fair value adjustments arising on the acquisition of a foreign entity are treated as assets and liabilities of the foreign entity and translated at the closing rate.

(d) Property, plant and equipment

Property, plant and equipment including buildings and leasehold land (classified as finance leases) held for use in the production or supply of goods and services, or for administrative purposes are stated in the consolidated statement of financial position at cost less subsequent accumulated depreciation and subsequent accumulated impairment losses, if any.

Cost includes acquisition cost and any cost directly attributable to bringing the asset to the location and condition necessary for it to be capable of operating in the manner intended by management. Subsequent costs are included in the asset's carrying amount or recognised as a separate asset, as appropriate, only when it is probable that future economic benefits associated with the item will flow to the Group and the cost of the item can be measured reliably. All other repairs and maintenance are recognised in profit or loss during the period in which they are incurred.

Depreciation of property, plant and equipment is provided on a straight-line basis to allocate the gross carrying amounts of the assets less their residual values over the estimated useful lives. The estimated useful lives are as follows:

Land and buildings10 - 50 yearsPlant and machinery10 yearsToolings4 yearsFurniture, fixtures and equipment5 yearsMotor vehicles4 - 5 years

An asset is depreciated when it is available for use until it is de-recognised even if during that period that item is idle. Fully depreciated assets still in use are retained in these financial statements.

The gain or loss on disposal of property, plant and equipment is the difference between the net sales proceeds and the carrying amount of the relevant asset, and is recognised in profit or loss. The residual value and the useful life of an asset is reviewed at least at each end of the reporting year and, if expectations differ significantly from previous estimates, the changes are accounted for as a change in an accounting estimate, and the depreciation charge for the current and future periods are adjusted.

(e) Leases

Operating leases - as lessee

Leases that do not substantially transfer to the Group all the risks and rewards of ownership of assets are accounted for as operating leases. Lease payments (net of any incentives received from the lessor) are recognised as an expense on a straight-line basis over the lease term.

Operating leases - as lessor

Leases that do not substantially transfer to the lessees all the risks and rewards of ownership of assets are accounted for as operating leases. Rental income from operating leases is recognised on a straight-line basis over the term of the relevant lease.

42

3. SIGNIFICANT ACCOUNTING POLICIES (CONT'D)

(f) Inventories

Inventories are stated at the lower of cost and net realisable value. Cost is determined using the weighted average basis. The cost of finished goods and work in progress comprises raw materials, direct labour and an appropriate proportion of all production overhead expenditure, and where appropriate, subcontracting charges. Net realisable value is the estimated selling price in the ordinary course of business, less the estimated costs of completion and the estimated costs necessary to make the sale.

(g) Recognition and derecognition of financial instruments

Financial assets and financial liabilities are recognised in the statement of financial position when the Group becomes a party to the contractual provisions of the instruments.

Financial assets are derecognised when the contractual rights to receive cash flows from the assets expire; the Group transfers substantially all the risks and rewards of ownership of the assets; or the Group neither transfers nor retains substantially all the risks and rewards of ownership of the assets but has not retained control on the assets. On derecognition of a financial asset, the difference between the asset's carrying amount and the sum of the consideration received and the cumulative gain or loss that had been recognised in other comprehensive income is recognised in profit or loss.

Financial liabilities are derecognised when the obligation specified in the relevant contract is discharged, cancelled or expires. The difference between the carrying amount of the financial liability derecognised and the consideration paid is recognised in profit or loss.

(h) Investments

Investments are recognised and derecognised on a trade date basis where the purchase or sale of an investment is under a contract whose terms require delivery of the investment within the timeframe established by the market concerned, and are initially measured at fair value, plus directly attributable transaction costs except in the case of financial assets at fair value through profit or loss.

Available-for-sale financial assets are non-derivative financial assets that are not classified as loans and receivables or financial assets at fair value through profit or loss. Available-for-sale financial assets are subsequently measured at fair value. Gains or losses arising from changes in fair value of these investments are recognised in other comprehensive income and accumulated in the investment revaluation reserve, until the investments are disposed of or there is objective evidence that the investments are impaired, at which time the cumulative gains or losses previously recognised in other comprehensive income are reclassified from equity to profit or loss. Interest calculated using the effective interest method and dividends on available-for-sale equity investments are recognised in profit or loss.

Investments in equity instruments that do not have a quoted market price in an active market and whose fair value cannot be reliably measured and derivatives that are linked to and must be settled by delivery of such unquoted equity instruments, are measured at cost less impairment losses.

Impairment losses recognised in profit or loss for equity investments classified as available-for-sale financial assets are not subsequently reversed through profit or loss. Impairment losses recognised in profit or loss for debt instruments classified as available-for-sale financial assets are subsequently reversed and recognised in profit or loss if an increase in the fair value of the instruments can be objectively related to an event occurring after the recognition of the impairment loss.

(i) Trade and other receivables

Trade and other receivables, classified under loan and receivables, are non-derivative financial assets with fixed or determinable payments that are not quoted in an active market and are recognised initially at fair value and subsequently measured at amortised cost using the effective interest method, less impairment. An impairment of trade and other receivables is established when there is objective evidence that the Group will not be able to collect all amounts due according to the original terms of the receivables. The amount of the impairment is the difference between the receivables' carrying amount and the present value of estimated future cash flows, discounted at the effective interest rate computed at initial recognition. The amount of the impairment is recognised in profit or loss.

Impairment losses are reversed in subsequent periods and recognised in profit or loss when an increase in the receivables' recoverable amount can be related objectively to an event occurring after the impairment was recognised, subject to the restriction that the carrying amount of the receivables at the date the impairment is reversed shall not exceed what the amortised cost would have been had the impairment not been recognised.

43

FOR THE YEAR ENDED 31 DECEMBER 2014

3. SIGNIFICANT ACCOUNTING POLICIES (CONT'D)

(j) Cash and cash equivalents

For the purpose of the statement of cash flows, cash and cash equivalents represent cash at bank and on hand, demand deposits with banks and other financial institutions, and short-term highly liquid investments which are readily convertible into known amounts of cash and subject to an insignificant risk of change in value. Bank overdrafts which are repayable on demand and form an integral part of the Group's cash management are also included as a component of cash and cash equivalents.

(k) Financial liabilities and equity instruments

Financial liabilities and equity instruments are classified according to the substance of the contractual arrangements entered into and the definitions of a financial liability and an equity instrument under IFRSs. An equity instrument is any contract that evidences a residual interest in the assets of the Group after deducting all of its liabilities. The accounting policies adopted for specific financial liabilities and equity instruments are set out below.

(i) Borrowings

Borrowings are recognised initially at fair value, net of transaction costs incurred, and subsequently measured at amortised cost using the effective interest method.

Borrowings are classified as current liabilities unless the Group has an unconditional right to defer settlement of the liability for at least 12 months after the reporting period.

(ii) Trade and other payables

Trade and other payables are stated initially at their fair value and subsequently measured at amortised cost using the effective interest method unless the effect of discounting would be immaterial, in which case they are stated at cost.

(iii) Equity instruments

Equity instruments issued by the Company are recorded at the proceeds received, net of direct issue costs.

(I) Revenue recognition

Revenue is measured at the fair value of the consideration received or receivable and is recognised when it is probable that the economic benefits will flow to the Group and the amount of revenue can be measured reliably.

Revenue from the sales of manufactured goods and trading of raw materials are recognised on the transfer of significant risks and rewards of ownership, which generally coincides with the time when the goods are delivered and the title has passed to the customers.

Interest income is recognised on a time-proportion basis using the effective interest method.

Rental income is recognised on a straight line basis over the lease terms.

Mould engineering income is recognised when the mould engineering services are rendered.

(m) Employee benefits

(i) Employee leave entitlements

Employee entitlements to annual leave and long service leave are recognised when they accrue to employees. A provision is made for the estimated liability for annual leave and long service leave as a result of services rendered by employees up to the end of the reporting period.

Employee entitlements to sick leave and maternity leave are not recognised until the time of leave.

(ii) Pension obligations

The Group contributes to defined contribution retirement schemes which are available to all employees. Contributions to the schemes by the Group and employees are calculated as a percentage of employees' basic salaries. The retirement benefit scheme cost charged to profit or loss represents contributions payable by the Group to the funds.

(iii) Termination benefits

Termination benefits are recognised at the earlier of the dates when the Group can no longer withdraw the offer of those benefits and when the Group recognises restructuring costs and involves the payment of termination benefits.

44

3. SIGNIFICANT ACCOUNTING POLICIES (CONT'D)

(n) Borrowing costs

Borrowing costs directly attributable to the acquisition, construction or production of qualifying assets, which are assets that necessarily take a substantial period of time to get ready for their intended use or sale, are capitalised as part of the cost of those assets, until such time as the assets are substantially ready for their intended use or sale. Investment income earned on the temporary investment of specific borrowings pending their expenditure on qualifying assets is deducted from the borrowing costs eligible for capitalisation.

To the extent that funds are borrowed generally and used for the purpose of obtaining a qualifying asset, the amount of borrowing costs eligible for capitalisation is determined by applying a capitalisation rate to the expenditures on that asset. The capitalisation rate is the weighted average of the borrowing costs applicable to the borrowings of the Group that are outstanding during the period, other than borrowings made specifically for the purpose of obtaining a qualifying asset.

All other borrowing costs are recognised in profit or loss in the period in which they are incurred.

(o) Government grants

A government grant is recognised when there is reasonable assurance that the Group will comply with the conditions attaching to it and that the grant will be received.

Government grants relating to income are deferred and recognised in profit or loss over the period to match them with the costs they are intended to compensate.

(p) Taxation

Income tax represents the sum of the current tax and deferred tax.

The tax currently payable is based on taxable profit for the year. Taxable profit differs from profit recognised in profit or loss because of items of income or expense that are taxable or deductible in other years and items that are never taxable or deductible. The Group's liability for current tax is calculated using tax rates that have been enacted or substantively enacted by the end of the reporting period.

Deferred tax is recognised on differences between the carrying amounts of assets and liabilities in the financial statements and the corresponding tax bases used in the computation of taxable profit. Deferred tax liabilities are generally recognised for all taxable temporary differences and deferred tax assets are recognised to the extent that it is probable that taxable profits will be available against which deductible temporary differences, unused tax losses or unused tax credits can be utilised. Such assets and liabilities are not recognised if the temporary difference arises from goodwill or from the initial recognition (other than in a business combination) of other assets and liabilities in a transaction that affects neither the taxable profit nor the accounting profit.

Deferred tax liabilities are recognised for taxable temporary differences arising on investments in subsidiaries, except where the Group is able to control the reversal of the temporary difference and it is probable that the temporary difference will not reverse in the foreseeable future.

The carrying amount of deferred tax assets is reviewed at the end of each reporting period and reduced to the extent that it is no longer probable that sufficient taxable profits will be available to allow all or part of the asset to be recovered.

Deferred tax is calculated at the tax rates that are expected to apply in the period when the liability is settled or the asset is realised, based on tax rates that have been enacted or substantively enacted by the end of the reporting period. Deferred tax is recognised in profit or loss, except when it relates to items recognised in other comprehensive income or directly in equity, in which case the deferred tax is also recognised in other comprehensive income or directly in equity.

The measurement of deferred tax assets and liabilities reflects the tax consequences that would follow from the manner in which the Group expects, at the end of the reporting period, to recover or settle the carrying amount of its assets and liabilities.

Deferred tax assets and liabilities are offset when there is a legally enforceable right to set off current tax assets against current tax liabilities and when they relate to income taxes levied by the same taxation authority and the Group intends to settle its current tax assets and liabilities on a net basis.

45

FOR THE YEAR ENDED 31 DECEMBER 2014

3. SIGNIFICANT ACCOUNTING POLICIES (CONT'D)

(q) Related parties

A related party is a person or entity that is related to the Group.

- (A) A person or a close member of that person's family is related to the Group if that person:
 - (i) has control or joint control over the Group;
 - (ii) has significant influence over the Group; or
 - (iii) is a member of the key management personnel of the Company or of a parent of the Company.
- (B) An entity is related to the Group if any of the following conditions applies:
 - (i) The entity and the Company are members of the same group (which means that each parent, subsidiary and fellow subsidiary is related to the others).
 - (ii) One entity is an associate or joint venture of the other entity (or an associate or joint venture of a member of a group of which the other entity is a member).
 - (iii) Both entities are joint ventures of the same third party.
 - (iv) One entity is a joint venture of a third entity and the other entity is an associate of the third entity.
 - (v) The entity is a post-employment benefit plan for the benefit of employees of either the Group or an entity related to the Group. If the Group is itself such a plan, the sponsoring employers are also related to the Group.
 - (vi) The entity is controlled or jointly controlled by a person identified in (A).
 - (vii) A person identified in (A)(i) has significant influence over the entity or is a member of the key management personnel of the entity (or of a parent of the entity).

(r) Impairment of assets

At the end of each reporting period, the Group reviews the carrying amounts of its assets except goodwill, inventories, investments and receivables of which the impairment policies are set out in note 3(b), (f), (h) and (i) respectively, to determine whether there is any indication that those assets have suffered an impairment loss. If any such indication exists, the recoverable amount of the asset is estimated in order to determine the extent of any impairment loss. Where it is not possible to estimate the recoverable amount of an individual asset, the Group estimates the recoverable amount of the cash-generating unit to which the asset belongs.

Recoverable amount is the higher of fair value less costs of disposal and value in use. In assessing value in use, the estimated future cash flows are discounted to their present value using a pre-tax discount rate that reflects current market assessments of the time value of money and the risks specific to the asset.

If the recoverable amount of an asset or cash-generating unit is estimated to be less than its carrying amount, the carrying amount of the asset or cash-generating unit is reduced to its recoverable amount. An impairment loss is recognised immediately in profit or loss.

Where an impairment loss subsequently reverses, the carrying amount of the asset or cash-generating unit is increased to the revised estimate of its recoverable amount, but so that the increased carrying amount does not exceed the carrying amount that would have been determined (net of amortisation or depreciation) had no impairment loss been recognised for the asset or cash-generating unit in prior years. A reversal of an impairment loss is recognised immediately in profit or loss.

(s) Segment reporting

The Group discloses financial and descriptive information about its reportable segments. Reportable segments are operating segments or aggregations of operating segments that meet specified criteria. Operating segments are components about which separate financial information is available that is evaluated regularly by the chief operating decision maker in deciding how to allocate resources and in assessing the performance. Generally, financial information is reported on the same basis as is used internally for evaluating operating segment performance and deciding how to allocate resources to operating segments.

46

3. SIGNIFICANT ACCOUNTING POLICIES (CONT'D)

(t) Derivative financial instruments

Derivatives are initially recognised and subsequently measured at fair value at the end of reporting period.

The resulting gain or loss is recognised in profit or loss immediately.

(u) Provisions and contingent liabilities

Provisions are recognised for liabilities of uncertain timing or amount when the Group has a present legal or constructive obligation arising as a result of a past event, it is probable that an outflow of economic benefits will be required to settle the obligation and a reliable estimate can be made. Where the time value of money is material, provisions are stated at the present value of the expenditures expected to settle the obligation.

Where it is not probable that an outflow of economic benefits will be required, or the amount cannot be estimated reliably, the obligation is disclosed as a contingent liability, unless the probability of outflow is remote. Possible obligations, whose existence will only be confirmed by the occurrence or non-occurrence of one or more future events are also disclosed as contingent liabilities unless the probability of outflow is remote.

(v) Events after the reporting period

Events after the reporting period that provide additional information about the Group's position at the end of the reporting period or those that indicate the going concern assumption is not appropriate are adjusting events and are reflected in the financial statements. Events after the reporting period that are not adjusting events are disclosed in the notes to the financial statements when material.

4. KEY SOURCES OF ESTIMATION UNCERTAINTIES

The key assumptions concerning the future, and other key sources of estimation uncertainty at the end of the reporting period, that have a significant risk of causing a material adjustment to the carrying amounts of assets and liabilities within the next financial year, are discussed below.

(a) Property, plant and equipment and depreciation

The Group determines the estimated useful lives, residual values and related depreciation charges for the Group's property, plant and equipment. This estimate is based on the historical experience of the actual useful lives and residual values of property, plant and equipment of similar nature and functions. The Group will revise the depreciation charge where useful lives and residual values are different to those previously estimated, or it will write-off or write-down technically obsolete or non-strategic assets that have been abandoned.

The carrying amount of property, plant and equipment as at 31 December 2014 was HK\$246,865,000 (2013: HK\$260,721,000).

(b) Impairment of property, plant and equipment

An assessment is made for the reporting year whether there is any indication that the asset may be impaired. If any such indication exists, an estimate is made of the recoverable amount of the asset. The recoverable amounts of cash-generating units if applicable is measured based on the fair value less costs of disposal or value in use calculations. It is impracticable to disclose the extent of the possible effects. It is reasonably possible, based on existing knowledge, that outcomes within the next reporting year that are different from assumptions could require a material adjustment to the carrying amount of the balances affected. The carrying amount of the specific asset or class of assets at the end of the reporting year affected by the assumption is HK\$28,302,000.

(c) Impairment loss for bad and doubtful debts

The Group makes impairment loss for bad and doubtful debts based on assessments of the recoverability of the trade and other receivables, including the current creditworthiness and the past collection history of each debtor. Impairments arise where events or changes in circumstances indicate that the balances may not be collectible. The identification of bad and doubtful debts requires the use of judgement and estimates. Where the actual result is different from the original estimate, such difference will impact the carrying value of the trade and other receivables and doubtful debt expenses in the year in which such estimate has been changed.

As at 31 December 2014, impairment loss for bad and doubtful debts amounted to HK\$3,699,000 (2013: HK\$3,771,000).

(d) Determination of functional currency

In determining the functional currencies of the reporting entity judgement is required to determine the currency that mainly influences sales prices of goods and services and of the country whose competitive forces and regulations mainly determine the sales prices of its goods and services. The functional currencies of each reporting entity is measured based on management's assessment of the economic environment in which the reporting entity operates and the reporting entity's process of determining sales price.

47

FOR THE YEAR ENDED 31 DECEMBER 2014

(e) Deferred tax estimation

Recognition of deferred tax assets and liabilities involves making a series of assumptions. As far as deferred tax assets are concerned, their realisation ultimately depends on taxable profits will be available against which the deferred tax asset can be utilised and it is probable that the entity will earn sufficient taxable profit in future periods to benefit from a reduction in tax payments. This involves the Group making assumptions within its overall tax-planning activities and periodically reassessing them in order to reflect changed circumstances as well as regulations. Moreover, the measurement of a deferred tax asset or liability reflects the manner in which the entity expects to recover the asset's carrying value or settle the liability.

5. FINANCIAL RISK MANAGEMENT

The Group's activities expose it to a variety of financial risks: foreign currency risk, interest rate risk, credit risk and liquidity risk. The Group's overall risk management programme focuses on the unpredictability of financial markets and seeks to minimise potential adverse effects on the Group's financial performance.

(a) Foreign currency risk

The Group has certain exposure to foreign currency risk as most of its business transactions, assets and liabilities are principally denominated in HK\$, United States dollars ("USD"), Renminbi ("RMB") and Japanese Yen ("JPY") and the functional currencies of the principal operating entities of the Group are HK\$ and RMB. The Group monitors its foreign currency exposure closely and considers hedging significant foreign currency exposure should the need arise.

At 31 December 2014, if the HK\$ had weakened 1 per cent against the USD with all other variables held constant, consolidated profit after tax for the year would have been HK\$1,810,000 (2013: HK\$785,000) higher, arising mainly as a result of the net foreign exchange gain on trade and bills receivables, long-term borrowings and short-term borrowings denominated in USD. If the HK\$ had strengthened 1 per cent against the USD with all other variables held constant, consolidated profit after tax for the year would have been HK\$1,810,000 (2013: HK\$785,000) lower, arising mainly as a result of the net foreign exchange loss on trade and bills receivables, long-term borrowings and short-term borrowings denominated in USD.

At 31 December 2014, if the HK\$ had weakened 1 per cent against the RMB with all other variables held constant, consolidated profit after tax for the year would have been HK\$1,403,000 (2013: HK\$6,117,000) higher, arising mainly as a result of the net foreign exchange gain on pledged bank deposits, bank and cash balances, mould and trade deposits received, trade and bills payables and accruals and other payables denominated in RMB. If the HK\$ had strengthened 1 per cent against the RMB with all other variables held constant, consolidated profit after tax for the year would have been HK\$1,403,000 (2013: HK\$6,117,000) lower, arising mainly as a result of the net foreign exchange loss on pledged bank deposits, bank and cash balances, mould and trade deposits received, trade and bills payables and accruals and other payables denominated in RMB.

(b) Interest rate risk

The Group's exposure to interest-rate risk arises from its cash and cash equivalents and bank loans. These cash and cash equivalents and bank loans bear interests at variable rates varied with the then prevailing market conditions.

The Group's pledged bank deposits bear interests at fixed interest rates and therefore are subject to fair value interest rate risks.

The Group's cash flow interest rate risk primarily relates to variable-rate bank loans. It is the Group's policy to convert a proportion of its variable-rate debt to fixed-rate debt. In the current year, the Group has been using interest rate swaps in order to mitigate its exposure associated with fluctuations relating to interest cash flows.

At 31 December 2014, if interest rates at that date had been 50 basis points lower with all other variables held constant, consolidated profit after tax for the year would have been HK\$2,301,000 (2013: HK\$4,527,000) higher, arising mainly as a result of lower interest expense on bank loans. If interest rates had been 50 basis points higher, with all other variables held constant, consolidated profit after tax for the year would have been HK\$2,301,000 (2013: HK\$4,527,000) lower, arising mainly as a result of higher interest expense on bank loans.

(c) Credit risk

The carrying amount of the pledged bank deposits, bank and cash balances, and trade and other receivables included in the statement of financial position represents the Group's maximum exposure to credit risk in relation to the Group's financial assets.

The Group has certain concentration of credit risk, with exposures spread over a number of counterparties and customers. It has policies in place to ensure that sales are made to customers with an appropriate credit history.

The credit risk on bank and cash balances is limited because the counterparties are banks with acceptable creditratings assigned by international credit-rating agencies.

48

FINANCIAL RISK MANAGEMENT (CONT'D)

(d) Liquidity risk

The Group's policy is to regularly monitor current and expected liquidity requirements to ensure that it maintains sufficient reserves of cash to meet its liquidity requirements in the short and longer term.

The maturity analysis based on contractual undiscounted cash flows of the Group's financial liabilities is as follows:

	On demand HK\$'000	Less than 1 year HK\$'000	Between 1 and 2 years HK\$'000	Between 2 and 5 years HK\$'000	Over 5 years HK\$'000
At 31 December 2014					
Trade and bills payables	-	335,990	-	-	-
Accruals and other payables	-	155,723	-	-	-
Term loans	-	300,934	-	-	-
Short-term borrowings	256,580	-	-	-	-
Long-term borrowings	-	30,818	18,778	-	-
At 31 December 2013					
Trade and bills payables	-	234,232	-	-	-
Accruals and other payables	-	121,032	-	-	-
Term loans	-	748,471	-	-	-
Short-term borrowings	299,462	-	-	-	-
Long-term borrowings	-	48,990	30,814	18,727	-
Categories of financial instrume	ents at 31 Decembe	er 2014			
				2014	2013
				HK\$'000	HK\$'000
Financial assets:					
Loans and receivables (including ca	ash and cash equival	ents)		898,168	1,302,753
Financial liabilities:					
Financial liabilities at amortised cos	st			1,068,966	1,459,109

(e)

The carrying amounts of the Group's financial assets and financial liabilities as reflected in the consolidated statement of financial position approximate their respective fair values.

SEGMENT INFORMATION

For management purposes, the Group operates in three operating divisions - manufacturing of toys and premium products, manufacturing of moulds and model and trading of machineries and premium goods.

Principal activities are as follows:

- ODM / OEM Manufacture of toys and premium products
- Moulds and Tooling Manufacture of the moulds and model
- (iii) Trading Trading of machineries and premium goods.

The Group's reportable segments are strategic business units that offer different products and services. They are managed separately because each business requires different technology and marketing strategies.

The accounting policies of the reportable segments are the same as those described in note 3 to the financial statements. Segment profits or losses do not include corporate income or expenses. Segment assets do not include amounts due from related parties, investments and corporate assets. Segment liabilities do not include borrowings. Segment noncurrent assets do not include corporate assets.

The Group accounts for intersegment sales and transfers as if the sales or transfers were to third parties, i.e. at current market prices.

FOR THE YEAR ENDED 31 DECEMBER 2014

6. SEGMENT INFORMATION (CONT'D)

Information about reportable segment profit or loss, assets and liabilities:

Year ended 31 December 2014	ODM/OEM HK\$'000	Moulds and Tooling HK\$'000	Trading HK\$'000	Total HK\$'000
Revenue from external customers	1,788,994	79,378	199,765	2,068,137
Intersegment revenue	-	7,587	1	7,588
Segment profit/(loss)	96,991	(52,993)	3,477	47,475
Interest income	10,263	7	24	10,294
Interest expense	15,573	1,921	1,470	18,964
Depreciation	34,312	24,444	294	59,050
Income tax expense	3,386	6	648	4,040
Additions to segment non-current assets	44,175	12,687	1,199	58,061
As at 31 December 2014				
Segment assets	1,220,902	105,527	66,854	1,393,283
Segment liabilities	396,505	22,868	31,191	450,564
Year ended 31 December 2013				
Revenue from external customers	1,120,429	154,826	144,785	1,420,040
Intersegment revenue	-	6,136	13	6,149
Segment profit/(loss)	49,418	(9,037)	(3,763)	36,618
Interest income	13,741	13	26	13,780
Interest expense	18,885	2,493	1,661	23,039
Depreciation	31,878	18,581	208	50,667
Income tax expense	2,432	55	1,397	3,884
Additions to segment non-current assets	27,173	2,191	74	29,438
As at 31 December 2013				
Segment assets	1,077,959	221,450	47,802	1,347,211
Segment liabilities	268,552	24,896	23,378	316,826

50

6. SEGMENT INFORMATION (CONT'D)

Reconciliations of reportable segment revenue, profit or loss, assets and liabilities:

	2014 HK\$'000	2013 HK\$'000
Revenue		
Total revenue of reportable segments	2,075,725	1,426,189
Elimination of intersegment revenue	(7,588)	(6,149)
Consolidated revenue	2,068,137	1,420,040
Profit or loss		
Total profit or loss of reportable segments	47,475	36,618
Other profit or loss	(28,865)	(35,006)
Consolidated profit for the year	18,610	1,612
Assets		
Total assets of reportable segments	1,393,283	1,347,211
Other assets	389,086	831,021
Consolidated total assets	1,782,369	2,178,232
Liabilities		
Total liabilities of reportable segments	450,564	316,826
Other liabilities	655,872	1,198,842
Consolidated total liabilities	1,106,436	1,515,668
Other material items		
Depreciation	59,050	50,667
Interest expense	18,964	23,039
Additions of property, plant and equipment	58,061	29,438

51

FOR THE YEAR ENDED 31 DECEMBER 2014

6. SEGMENT INFORMATION (CONT'D)

Geographical information:

2014 HK\$'000	2013 HK\$'000	2014 HK\$'000	2013 HK\$'000
HK\$'000	HK\$'000	HK\$'000	HK\$'000
939,398	791,888	249,282	263,138
628,541	193,315	-	-
21,884	<u> </u>		
1,589,823	985,203	249,282	263,138
21,045	38,225	-	-
5,587	3,642	<u> </u>	
26,632	41,867		
139,218	109,761	-	_
312,464	283,209	<u> </u>	
451,682	392,970	<u> </u>	
2.068.137	1.420.040	249.282	263,138
	1,589,823 21,045 5,587 26,632 139,218 312,464	628,541 193,315 21,884 - 1,589,823 985,203 21,045 38,225 5,587 3,642 26,632 41,867 139,218 109,761 312,464 283,209 451,682 392,970	628,541 193,315 - 21,884 - - 1,589,823 985,203 249,282 21,045 38,225 - 5,587 3,642 - 26,632 41,867 - 139,218 109,761 - 312,464 283,209 - 451,682 392,970 -

In presenting the geographical information, revenue is based on the locations of the customers.

Revenue from major customers:

	2014	2013
	HK\$'000	HK\$'000
ODM/OEM		
Customer a	494,968	383,812
Customer b	628,541	212,543
Customer c	286,646	193,315
Moulds and Tooling		
Customer d	16,827	54,492
Customer e	6,907	8,391
Customer f	5,481	3,594
Trading		
Customer g	25,996	12,501
Customer h	25,250	12,019
Customer i	18,632	9,400
Customer j	10,380	4,500

52

7. RELATED PARTY TRANSACTIONS

In addition to the transactions and balances disclosed elsewhere in these financial statements, there are transactions and arrangements between the Group and other related parties and the effects of these on the basis determined between the parties are shown below.

Key management compensation

	2014	2013
	HK\$'000	HK\$'000
Salaries and other short-term employee benefits	11,608	12,900

The above amounts are included under employee benefits expenses. Included in the above amounts are the following items:

	2014	2013
	HK\$'000	HK\$'000
Remunerations of directors of the Company	4,448	5,223
Fees to directors of the Company	1,356	1,255

Key management personnel are directors and those persons having authority and responsibility for planning, directing and controlling the activities of the Company, directly or indirectly. The above amounts for key management compensation are for all the directors and other key management personnel.

8. REVENUE

		2014 HK\$'000	2013 HK\$'000
	Sales of goods	2,068,137	1,420,040
9.	OTHER INCOME		
		2014	2013
		HK\$'000	HK\$'000
	Interest income on bank deposits	10,294	13,780
	Government grants (note)	-	3,199
	Miscellaneous receipts	13,081	17,223
	Mould engineering income, net	8,761	7,375
	Rebate from suppliers	8,806	166
	Rental income	1,359	1,319
	Sales of scrap materials	1,521	1,936
	Gain on disposals of property, plant and equipment		20,505
		43,822	65.503

Note: Government grants mainly related to the subsidy received from the local government authority for the achievements of the Group's laboratory.

10. FINANCE COSTS

	2014	2013
	HK\$'000	HK\$'000
Interest on hank loans and overdrafts wholly renavable within five years	18 964	23 039
Interest on bank loans and overdrafts wholly repayable within five years	18,964	23,039

53

FOR THE YEAR ENDED 31 DECEMBER 2014

11. INCOME TAX EXPENSE

	2014 HK\$'000	2013 HK\$'000
Current tax expenses		
- Hong Kong	144	377
- The PRC	3,664	3,239
	3,808	3,616
Under-provision in prior years	232	268
	4,040	3,884

Hong Kong Profits Tax has been provided at a rate of 16.5% (2013: 16.5%) on the estimated assessable profit for the year ended 31 December 2014 less allowable losses brought forward.

Tax charge on profits assessable elsewhere have been calculated at the rates of tax prevailing in the countries in which the Group operates, based on existing legislation, interpretation and practices in respect thereof.

Pursuant to relevant income tax rules and regulations of the PRC, certain of the subsidiaries in the PRC are exempted from PRC enterprise income tax for the two years from their respective first profit-making year and thereafter are entitled to a 50% relief from the PRC enterprise income tax for the following three years. For the years ended 31 December 2014 and 2013, the applicable PRC enterprise income tax rates are ranging from 15% to 25%.

A wholly owned subsidiary of the Company was granted the status of a "High and New Technology Enterprise" that entitled to a preferential enterprise income tax rate of 15% for three years commencing from the year ended 31 December 2013.

At the end of the reporting period, the aggregate amount of temporary differences associated with undistributed earnings of subsidiaries for which deferred tax liabilities have not been recognised is HK\$5,146,000 (2013: HK\$4,733,000). No liability has been recognised in respect of these differences because the Group is in a position to control the timing of reversal of the temporary differences and it is probable that such differences will not reverse in the foreseeable future.

The income tax expense varied from the amount of income tax expense determined by applying the Hong Kong Profits Tax rate of 16.5% (2013: 16.5%) to profit before tax as a result of the following differences:

2014

2012

	2014 HK\$'000	2013 HK\$'000
Profit before tax	22,650	5,496
Income tax expense at Hong Kong Profits Tax rate	3,737	907
Tax effect of income that is not taxable	(10,944)	(4,370)
Tax effect of expenses that are not deductible	785	108
Tax effect of temporary differences not recognised	(184)	(21)
Tax effect of utilisation of tax losses not previously recognised	(141)	(389)
Tax effect of tax losses not recognised	13,680	4,995
Effect of different tax rates of subsidiaries	(3,122)	(735)
Effect of tax concession	-	2,748
Under-provision in prior years	232	268
(Under)/over-provision for the year	(3)	373
Income tax expense	4,040	3,884

54

The Group's profit for the year is stated after (crediting)/charging the following:

	2014	2013
	HK\$'000	HK\$'000
Bad debts written off	3,626	243
Depreciation expenses	59,050	50,667
Loss/(gain) on disposals of property, plant and equipment	10,490	(20,505)
Exchange loss/(gain)	26,395	(12,779)
Operating lease expenses	21,613	18,138
13. EMPLOYEE BENEFITS EXPENSES		
	2014	2013
	HK\$'000	HK\$'000
Employee benefits expenses including directors	505,540	415,617
Contributions to defined contribution scheme	28,294	25,365
Employee benefits expenses	533,834	440,982

14. DIVIDENDS

No dividend has been paid or declared by the Company during the year (2013: HK\$Nil).

15. EARNINGS PER SHARE

Basic earnings per share is calculated by dividing the profit for the year attributable to owners of the Company of approximately HK\$18,642,000 (2013: HK\$7,265,000) by the weighted average number of ordinary shares of 32,800,000 (2013: 32,800,000) in issue during the year.

No diluted earnings per share are presented as the Company did not have any dilutive potential ordinary shares during the years ended 31 December 2014 and 2013.

Furniture,

16. PROPERTY, PLANT AND EQUIPMENT

Group

	Land and buildings HK\$'000	Plant and machinery HK\$'000	Toolings HK\$'000	fixtures and equipment HK\$'000	Motor vehicles HK\$'000	Total HK\$'000
At 1 January 2013	95,669	554,096	54,680	70,306	14,740	789,491
Additions	-	23,955	2,327	1,383	1,773	29,438
Disposals	(10,304)	(30,264)	(232)	(2,525)	(1,249)	(44,574)
Exchange differences	717	4,776	1,432	228	76	7,229
At 31 December 2013 and						
1 January 2014	86,082	552,563	58,207	69,392	15,340	781,584
Additions	-	48,006	7,799	2,041	215	58,061
Disposals	-	(34,769)	(14)	(15)	(157)	(34,955)
Exchange differences	(464)	(4,405)	(1,348)	(170)	(44)	(6,431)
At 31 December 2014	85,618	561,395	64,644	71,248	15,354	798,259
Accumulated depreciation						
At 1 January 2013	77,269	309,782	45,132	56,302	11,977	500,462
Charge for the year	3,299	39,818	2,045	4,208	1,297	50,667
Disposals	(3,915)	(25,415)	(219)	(2,456)	(1,249)	(33,254)
Exchange differences	1,276	1,087	365	205	55	2,988

55

FOR THE YEAR ENDED 31 DECEMBER 2014

16. PROPERTY, PLANT AND EQUIPMENT (CONT'D)

	Land and buildings HK\$'000	Plant and machinery HK\$'000	Toolings HK\$'000	Furniture, fixtures and equipment HK\$'000	Motor vehicles HK\$'000	Total HK\$'000
At 31 December 2013 and	77.000	005.070	47.000	50.050	10.000	500.000
1 January 2014	77,929	325,272	47,323	58,259	12,080	520,863
Charge for the year	524	49,243	3,072	4,596	1,615	59,050
Disposals	-	(19,780)	(14)	(8)	(239)	(20,041)
Exchange differences	(397)	(8,350)	260	166	(157)	(8,478)
At 31 December 2014	78,056	346,385	50,641	63,013	13,299	551,394
Carrying amount						
At 31 December 2014	7,562	215,010	14,003	8,235	2,055	246,865
At 31 December 2013	8,153	227,291	10,884	11,133	3,260	260,721

The depreciation expense is charged as follows:

	Cost of sales HK\$'000	Administrative expenses HK\$'000	Total HK\$'000
Financial year ended 31 December 2014	54,256	4,794	59,050
Financial year ended 31 December 2013	45,631	5,036	50,667

17. INVESTMENTS IN SUBSIDIARIES

	Cor	mpany
	2014 HK\$'000	2013 HK\$'000
Unlisted investments, at cost	310,205	310,205
Loans to subsidiaries	151,058	151,058
	461,263	461,263

The loans to subsidiaries are non-interest bearing and not expected to be repaid in the foreseeable future. As the loans are extended to the subsidiaries to fund their financial requirements and are deemed to form part of the Company's investment in the subsidiaries, the fair value is not determinable.

Particulars of the subsidiaries as at 31 December 2014 are as follows:

Name	Date and place of incorporation / establishment	Principal activities	Issued and registere	interests held by the Group		
			2014	2013	2014	2013
					%	%
Directly held						
Combine Will Holdings Limited *	19 September 2000 Cayman Islands	Investment holding	HK\$1,000	HK\$1,000	100	100
APT International Holdings Limited *	4 August 2009 Cayman Islands	Investment holding	USD2,100,000	USD2,100,000	100	100
Faith and Hope Holdings Limited*	4 August 2009 Cayman Islands	Investment holding	USD1	USD1	100	100

56

17. INVESTMENTS IN SUBSIDIARIES (CONT'D)

Name	Date and place of incorporation / establishment	Principal activities	Issued and registere	Effective interests held by the Group		
			2014	2013	2014	2013
Indirectly held					%	%
Combine Will Industrial Company Limited **	12 March 1992 Hong Kong	Investment holding, manufacturing and trading of plastic toys, die casting and premium items on OEM basis	HK\$14,000,000	HK\$14,000,000	100	100
联志玩具礼品(东莞) 有限公司 (Combine Will (Dongguan) Ind. Co., Ltd.) ***	7 November 2001 Dongguan, Guangdong, PRC	Manufacturing of plastic toys, die casting and premium items on OEM basis	HK\$94,893,520	HK\$94,893,520	100	100
Triple Wise Co., Ltd. *	3 August 2000 British Virgin Islands	Investment holding	USD1	USD1	100	100
Loong Run Industrial Company Limited **	7 March 1995 Hong Kong	Investment holding and trading of plastic toys, die casting and premium items on OEM basis	HK\$100,000	HK\$100,000	100	100
东莞联弘玩具有限公司 (Dongguan Loong Run Toys Company Limited) ***	21 August 2002 Dongguan, Guangdong, PRC	Manufacturing of plastic toys, die casting and premium items on OEM basis	HK\$14,500,000	HK\$14,500,000	100	100
Legacy Giftware Limited **	6 August 1996 Hong Kong	Inactive/Dormant	HK\$3,100,000	HK\$3,100,000	100	100
Combine Will Industrial (Overseas) Company Limited *	25 October 2000 British Virgin Islands	Investment holding	USD2	USD2		100
Million Favour Inc. *	8 August 2000 Samoa	Investment holding and trading of electronics parts for the toys	USD100	USD100	70	70
东莞成乐电子有限公司 (Bliss Electronic (China) Company Limited) ***	5 August 2003 Dongguan, Guangdong, PRC	Manufacturing of electronics parts	HK\$25,361,000	HK\$25,361,000	70	70
Sunstone Company Limited **	3 February 1994 Hong Kong	Trading of premium items	HK\$100,000	HK\$100,000	100	100
Altrust Precision Tooling Company Limited **	12 November 1996 Hong Kong	Investment holding	HK\$10,100,000	HK\$10,100,000	100	100
Kam Hing Product Design and Development Company Limited **	12 February 1997 Hong Kong	Trading of models and moulds	HK\$10,100,000	HK\$10,100,000	100	100
Altrust Precision Tooling Company Limited *	29 June 1999 Samoa	Investment holding and trading of moulds	USD1	USD1	100	100

57

FOR THE YEAR ENDED 31 DECEMBER 2014

17. INVESTMENTS IN SUBSIDIARIES (CONT'D)

Name	Date and place of incorporation / establishment	, Principal activities	Issued an register	Effective interests held by the Group		
Indirectly held (cont'd)			2014	2013	2014 %	2013 %
Headonway Industrial Company Limited **	4 January 2007 Hong Kong	Manufacturing of models and moulds	HK\$1,000	HK\$1,000	60	60
Unifaith Machine Tools Company Limited **	22 March 2000 Hong Kong	Trading of machinery and tools	HK\$1,000,000	HK\$1,000,000	60	60
联信行贸易(深圳)有限 公司 (Unifaith Trading (Shenzhen) Company Limited) ***	12 March 2003 Shenzhen, Guangdong, PRC	Trading of machinery and tools	HK\$4,000,000	HK\$4,000,000	60	60
Hopewell Precision Machine Tools Company Limited **	8 October 2001 Hong Kong	Trading of machinery	HK\$1,000,000	HK\$1,000,000	60	60
河源联弘玩具礼品有 限公司 (Heyuan Loong Run Toys Company Limited) ****	28 December 2009 Heyuan, Guangdong, PRC	Manufacturing and trading of plastic toys	HK\$55,000,000	HK\$55,000,000	100	100
Luke Medical Company Limited **	4 August 2011 Hong Kong	Investment holding	HK\$10,000	HK\$10,000	100	100
联志电子玩具制品(梧州) 有限公司 (Combine Will Electronics Toys (Wuzhou) Co., Ltd.)	19 July 2012 Wuzhou, Guangxi, PRC	Manufacturing and trading of plastic toys	HK\$10,000,000	HK\$10,000,000	100	100
东莞联健医疗器材有 限公司 (Dongguan Luke Medical Company Limited)******	6 January 2013 Dongguan, Guangdong PRC	Not yet commence business	HK\$2,000,000	HK\$2,000,000	100	100

58

COMBINE WILL INTERNATIONAL HOLDINGS LIMITED

All the subsidiaries are audited by RSM Nelson Wheeler for the purpose of consolidation.

- * Not required to be audited according to the laws of country of incorporation.
- ** The statutory financial statements for the year ended 31 December 2014 were audited by RSM Nelson Wheeler.
- *** The statutory financial statements for the year ended 31 December 2014 prepared in accordance with generally accepted accounting principles in the PRC, were audited by 深圳和诚会计师事务所 (He Cheng Certified Public Accountants) for tax filing and annual registration purposes.
- **** The statutory financial statements for the year ended 31 December 2014 prepared in accordance with generally accepted accounting principles in the PRC, were audited by 广东大川会计师事务所 (Da Chuan Certified Public Accountants) for tax filing and annual registration purposes.
- ***** The statutory financial statements for the year ended 31 December 2014 prepared in accordance with generally accepted accounting principles in the PRC, were audited by 梧州信拓会计师事务所 for tax filing and annual registration purposes.
- ******* The statutory financial statements for the year ended 31 December 2014 prepared in accordance with generally accepted accounting principles in the PRC, were audited by 大信会计师事务所 for tax filing and annual registration purposes.

The following table shows information of subsidiaries that have material non-controlling interests ("NCI") to the Group. The summarised financial information represents amounts before inter-company eliminations.

Name	Unifaith Machine Tools Company Limited		Hopewell Precision Machine Tools Company Limited		Million Favour Inc.		Headonway Industrial Company Limited	
	2014	2013	2014	2013	2014	2013	2014	2013
Principal place of business/ country of incorporation	PRC/Ho	ng Kong	PRC/Hon	g Kong	PRC/Sa	amoa	PRC/Hor	ng Kong
% of ownership interests / voting rights held by NCI	40%/	40%	0% 40%/40%		30%/30%		40%/40%	
	HK\$'000	HK\$'000	HK\$'000	HK\$'000	HK\$'000	HK\$'000	HK\$'000	HK\$'000
At 31 December:								
Non-current assets	864	77	406	289	5,193	5,864	910	273
Current assets	82,651	56,847	23,362	17,623	9,157	12,436	2,377	3,971
Non-current liabilities	-	-	-	-	-	-	-	-
Current liabilities	(46,580)	(27,810)	(27,756)	(15,167)	(16,771)	(21,470)	(3,321)	(2,826)
Net assets/(liabilities)	36,935	29,114	(3,988)	2,745	(2,421)	(3,170)	(34)	1,418
Accumulated NCI	14,774	11,645	(1,595)	1,098	(726)	(951)	(13)	567
Accumulated NOI	17,777	11,040	(1,000)	1,000	(120)	(551)	(10)	307
Year ended 31 December:								
Revenue	142,215	112,431	66,071	50,068	55,558	57,650	6,864	7,153
Profit/(loss)	8,084	(1,204)	(6,731)	(5,510)	27	(9,488)	(1,451)	(302)
Total comprehensive income	8,120	(1,255)	(7,031)	(5,510)	750	(9,224)	(1,451)	(302)
Profit/(loss) allocated to NCI	3,249	(503)	(2,812)	(2,204)	225	(2,767)	(581)	(121)
Dividends paid to NCI	-	-	-	-	-	-	-	-
Net cash generated from / (used in) operating activities	6,936	(1,002)	(1,351)	(1,693)	(2,318)	(162)	795	248
Net cash generated from / (used in) investing activities	(893)	11	(307)	(59)	(273)	24	(829)	(214)
Net cash generated from / (used in) financing activities	(1,623)	(2,431)	_	_	_	_	_	_
Exchange difference	(262)	(17)	-	_	627	244	_	_
cango amoronoo	(202)				<u> </u>			
Net increase/(decrease) in cash and cash equivalents	4,158	(3,439)	(1,658)	(1,752)	(1,964)	106	(34)	34
equivalents	7,100	(5,458)	(1,000)	(1,132)	(1,304)		(34)	

As at 31 December 2014, the bank and cash balances of the Group' subsidiaries in the PRC denominated in RMB amounted to HK\$17,039,000 (2013: HK\$35,266,000). Conversion of RMB into foreign currencies is subject to the PRC's Foreign Exchange Control Regulations and Administration of Settlement, Sale and Payment of Foreign Exchange Regulations.

18. GOODWILL

Group HK\$'000

Cost and carrying amount

At 1 January 2013, 31 December 2013, 1 January 2014 and 31 December 2014

2,417

59

FOR THE YEAR ENDED 31 DECEMBER 2014

18. GOODWILL (CONT'D)

Goodwill acquired in a business combination is allocated, at acquisition, to the cash-generating units ("CGUs") that are expected to benefit from that business combination. The carrying amount of goodwill had been allocated to the segment of original design manufacturers services ("ODM") / original equipment manufacturers services ("OEM") of HK\$1,927,000 and trading of HK\$490,000.

The recoverable amounts of the CGUs have been determined on the basis of their value in use using discounted cash flow method. The key assumptions for the discounted cash flow method are those regarding the discount rates, growth rates and budgeted gross margin and turnover during the period. The Group estimates discount rates using pre-tax rates that reflect current market assessments of the time value of money and the risks specific to the CGUs. The growth rates are based on long-term average economic growth rate of the geographical area in which the businesses of the CGUs operate. Budgeted gross margin and turnover are based on past practices and expectations on market development.

The Group prepares cash flow forecasts derived from the most recent financial budgets approved by the directors for the next five years with the residual period using the growth rate of 5% (2013: 5%). This rate does not exceed the average long-term growth rate for the relevant markets.

The rate used to discount the forecast cash flows from the Group's trading activities is 10% (2013: 10%).

19. AVAILABLE-FOR-SALE FINANCIAL ASSETS

	Group	
	2014	2013
	HK\$'000	HK\$'000
Unlisted equity securities, at cost	3,779	3,779
Less: Impairment loss on available-for-sale financial assets	(3,779)	(3,779)
	_	_

Unlisted equity securities were carried at cost less impairment loss as they do not have a quoted market price in an active market and whose fair value cannot be reliably measured.

Group

The above amount is denominated in Singapore dollar ("SGD").

20. INVENTORIES

	Group	
	2014	2013
	HK\$'000	HK\$'000
Raw materials, consumables and supplies	107,891	115,154
Work in progress	271,984	259,909
Finished goods	185,930	144,386
Less: Allowance for impairment	(8,659)	(8,659)
	557,146	510,790
	2014	2013
	HK\$'000	HK\$'000
The cost of sales includes the following:		
Changes in inventories of finished goods and work in progress increase	53,619	38,984
Raw materials and consumables used	858,553	599,088

60

The average credit period generally granted to non-related trade and bills receivables customers for the year ended 31 December 2014 is about 90 days (2013: 90 days).

The movement of allowance for trade receivables is as follows:

	Gro	Group	
	2014	2013	
	HK\$'000	HK\$'000	
At 1 January	3,771	3,800	
Amounts written off	(72)	(29)	
At 31 December	3,699	3,771	

As of 31 December 2014, trade receivables of approximately HK\$89,352,000 (2013: HK\$107,058,000) were past due but not impaired. These relate to a number of independent customers for whom there is no recent history of default. An ageing analysis of these trade receivables is as follows:

	Group	
	2014	2013
	HK\$'000	HK\$'000
Up to 3 months	61,865	52,355
Over 3 months	27,487	54,703
	89,352	107,058

The carrying amounts of trade and bills receivables denominated in currencies other than the presentation currency of the Group are as follows:

,	2014
Group	
2013	
HK\$'000	

	Group	
	2014	2013
	HK\$'000	HK\$'000
RMB	14,414	34,473
USD	257,533	190,694
JPY	376	3,329
Euro ("EUR")	3,705	7,032

22. PREPAYMENTS, DEPOSITS AND OTHER RECEIVABLES

	Group	
	2014	2013
	HK\$'000	HK\$'000
Prepayments	37,850	32,094
Trade deposits paid	27,115	48,318
Utility and other deposits	8,379	12,714
VAT receivables	37,993	11,088
Advancement to suppliers and subcontractors	35,476	12,398
Other receivables	58,945	82,844
	205,758	199,456

61

FOR THE YEAR ENDED 31 DECEMBER 2014

23. PLEDGED BANK DEPOSITS AND BANK AND CASH BALANCES

The Group's pledged bank deposits represented deposits pledged to banks to secure term loans as set out in note 28 to the financial statements. The deposits are in RMB and at fixed interest rate ranged from 2.40% to 2.65% per annum as at the end of reporting period.

An analysis of the bank and cash balances denominated in currencies other than the presentation currency of the Group and Company is as follows:

	Gr	oup	Con	npany
	2014	2013	2014	2013
	HK\$'000	HK\$'000	HK\$'000	HK\$'000
USD	16,602	4,383	-	_
RMB	18,694	38,001	-	-
JPY	156	579	-	-
EUR	1,514	1,381	-	-
Swiss Franc (CHF)	1,922	-	-	-
SGD	165	168	109	109

The rate of interest for the cash on interest earning balances is between 0.01% to 0.5% (2013: 0.01% to 0.5%) per annum. These approximate the effective interest rates.

Conversion of RMB into foreign currencies is subject to the PRC's Foreign Exchange Control Regulations and Administration of Settlement, Sale and Payment of Foreign Exchange Regulations.

24. LONG-TERM BORROWINGS

The long-term borrowings are repayable as follows:

	Group	
	2014	2013
	HK\$'000	HK\$'000
Within 1 year	29,443	46,089
Later than 1 year and not later than 2 years	18,367	29,442
Later than 2 years and not later than 5 years		18,319
	47,810	93,850

The carrying amounts of the Group's long-term borrowings are denominated in the following currencies:

	Gi	Group	
	2014	2013	
	HK\$'000	HK\$'000	
HK\$	27,800	63,847	
USD	20,010	30,003	
	47,810	93,850	

The interest rate of the long-term borrowings as at 31 December 2014 ranged from 2.13% to 4.75% (2013: 2.13% to 4.75%) per annum and the Group entered contracts with the banks to use interest rate swaps to manage its exposure to interest rate movements on the long-term borrowings.

62

25. DEFERRED TAX LIABILITIES

The following are the deferred tax liabilities recognised by the Group, and the movements thereon, during the current and prior reporting periods.

Excess of net book value of property, plant and equipment over tax value HK\$'000

At 1 January 2013, 31 December 2013, 1 January 2014 and 31 December 2014

3,140

There is no income tax consequence of dividends to owners of the Company.

The following is the analysis of the deferred tax balances (after offset) for statement of financial position purposes:

	Group	
	2014 HK\$'000	2013 HK\$'000
Deferred tax liabilities	3,140	3,140

At the end of the reporting period the Group has unused tax losses of HK\$25,109,000 (2013: HK\$25,075,000) available for offset against future profits and no deferred tax asset has been recognised due to the unpredictability of future profit streams. These tax losses may be carried forward indefinitely.

26. TRADE AND BILLS PAYABLES

ANNUAL REPORT 2014

	Group	
	2014	2013
	HK\$'000	HK\$'000
Bills payables, secured (note 33)	36,606	12,719
Trade payables	299,384	221,513
	335,990	234,232

An analysis of the above amounts denominated in currencies other than the presentation currency of the Group is as follows:

	Group	
	2014	2013
	HK\$'000	HK\$'000
USD	4,787	22,089
RMB	184,312	125,264
SGD	3	-
JPY	-	3,343
CHF	1,133	-
EUR	1,838	

The average credit period taken to settle non-related trade payables for the year ended 31 December 2014 is about 30 to 60 days (2013: 30 to 60 days).

FOR THE YEAR ENDED 31 DECEMBER 2014

27. ACCRUALS AND OTHER PAYABLES

	Group		
	2014	2013	
	HK\$'000	HK\$'000	
Accruals	94,534	65,578	
Mould and trade deposits received	33,939	34,923	
Other payables	27,250	20,531	
	155,723	121,032	

28. TERM LOANS

During the year ended 31 December 2014, term loans were drawn from 29 April 2014 to 9 May 2014 (2013: 19 March 2013 to 25 May 2013), secured by the pledged deposits of the Group (note 23) and repayable with one year. The interest rate of the term loans as at 31 December 2014 is 1.43% (2013: 1.11% to 1.47%) per annum. As at 31 December 2014, the term loans were denominated in HK\$ (2013: HK\$). The Group entered into contracts with the banks to use interest rate swaps (note 37) to manage its exposure to interest rate movements on the term loans as at 31 December 2013.

29. SHORT-TERM BORROWINGS

	Group	
	2014 HK\$'000	2013 HK\$'000
Trust receipt and import loans, secured (note 33)	254,590	297,418

An analysis of the above amounts denominated in currencies other than the presentation currency of the Group is as follows:

	Group		
	2014		2013
	HK\$'000		HK\$'000
USD	11,227		44,652
The average interest rates at 31 December were as follows:			
		Group	
	2014		2013

2.5%

2.38%

Short-term borrowings are arranged at floating rates, thus exposing the Group to cash flow interest rate risk.

30. SHARE CAPITAL

Trust receipt and import loans, secured

	Company		
	Number of Shares	Amount	
		HK\$	
Authorised:			
Ordinary shares of HK\$7.50 (2013: HK\$7.50) each			
At 1 January 2013, 31 December 2013, 1 January 2014 and 31 December 2014	100,000,000	750,000,000	
Issued and fully paid:			
Ordinary shares of HK\$7.50 (2013: HK\$7.50) each			
At 1 January 2013, 31 December 2013, 1 January 2014 and 31 December 2014	32,800,000	246,000,000	

64

30. SHARE CAPITAL (CONT'D)

The Group's objectives when managing capital are to safeguard the Group's ability to continue as a going concern, so that it can continue to provide returns for owners of the Company and benefits for other stakeholders, and to provide an adequate return to owners of the Company by pricing products and services commensurately with the level of risk.

The Group sets the amount of capital in proportion to risk. The Group manages the capital structure and makes adjustments to it in the light of changes in economic conditions and the risk characteristics of the underlying assets. In order to maintain or adjust the capital structure, the Group may adjust the payment of dividends, issue new shares, buy-back shares, raise new debts, redeem existing debts or sell assets to reduce debt.

The Group monitors capital on the basis of the debt-to-adjusted capital ratio. This ratio is calculated as net debt divided by adjusted capital. Net debt is calculated as total debt less pledged bank deposits and cash and cash equivalents. Adjusted capital comprises all components of equity (i.e. share capital, share premium, non-controlling interests, retained earnings and other reserves).

		Group
	2014	2013
	HK\$'000	HK\$'000
Total debt	599,900	1,138,768
Less: Pledged bank deposits	(303,601)	(763,193)
Cash and cash equivalents (note 32)	(53,860)	(67,458)
Net debt	242,439	308,117
Total equity and adjusted capital	675,933	662,564
		Group
	2014	2013
Debt-to-adjusted capital ratio	36%	47%

The only externally imposed capital requirement is that for the Group to maintain its listing on the SGX-ST it has to have a public float of at least 10% of the total issued shares. The Group receives a report from the share registrars monthly on substantial share interests showing the non-public float and it demonstrates continuing compliance with the 10% limit throughout the year. As at 31 December 2014, 26.5% (2013: 26.5%) of the total issued shares were in public hands.

31. RESERVES

(a) The Group

The amounts of the Group's reserves and movements therein are presented in the consolidated statement of profit or loss and other comprehensive income and consolidated statement of changes in equity.

(b) The Company

	Share premium	Contributed surplus	Retained earnings	Total
	HK\$'000	HK\$'000	HK\$'000	HK\$'000
	(note 31(c)(i))	(note 31(c)(ii))		
At 1 January 2013	26,488	130,205	58,679	215,372
Profit for the year			<u> </u>	-
At 31 December 2013 and 1 January 2014	26,488	130,205	58,679	215,372
Profit for the year				-
At 31 December 2014	26,488	130,205	58,679	215,372

65

FOR THE YEAR ENDED 31 DECEMBER 2014

31. RESERVES (CONT'D)

(c) Nature and purpose of reserves

(i) Share premium account

Under the Companies Law of the Cayman Islands, the funds in the share premium account of the Company are distributable to the shareholders of the Company provided that immediately following the date on which the dividend is proposed to be distributed, the Company will be in a position to pay off its debts as they fall due in the ordinary course of business.

(ii) Contributed surplus

Contributed surplus of the Company arose as a result of the restructuring exercise and represented the difference between the then consolidated net asset value of subsidiaries acquired, over the nominal value of the Company's shares issued in exchange therefor.

The contributed surplus of the Company is available for distribution to owners, provided that the Company is, after the payment of dividends out of the contributed surplus, able to pay its liabilities as they become due; or the realisable value of the Company's assets would thereby not be less than the aggregate of its liabilities, issued share capital and reserves.

(iii) Foreign currency translation reserve

The foreign currency translation reserve comprises all foreign exchange differences arising from the translation of the financial statements of foreign operations. The reserve is dealt with in accordance with the accounting policy set out in note 3(c)(iii) to the financial statements.

32. CASH AND CASH EQUIVALENTS

66

COMBINE WILL INTERNATIONAL HOLDINGS LIMITED

	Group	
	2014	2013
	HK\$'000	HK\$'000
Bank and cash balances	53,860	67,458

33. BANKING FACILITIES

	Group
2014 HK\$'000	2013 HK\$'000
1,937,616	1,894,379

The above banking facilities are secured by:

Total granted Banking facilities, secured

- (i) cross corporate guarantees executed by the group companies; and
- (ii) time deposits of the Group.

All of the banking facilities are subject to the fulfilment of covenants relating to certain of the Group's financial ratios, as are commonly found in lending arrangements with financial institutions. If the Group was to breach the covenants the drawn down facilities would become repayable on demand. In addition, certain of the Group's term loan agreements contain clauses which give the lender the right at its sole discretion to demand immediate repayment at any time irrespective of whether the Group has complied with the covenants and met the scheduled repayment obligations.

The Group regularly monitors its compliance with these covenants, is up to date with the scheduled repayments of the term loans and does not consider it probable that the bank will exercise its discretion to demand repayment for so long as the Group continues to meet these requirements. Further details of the Group's management of liquidity risk are set out in note 5(d). As at 31 December 2014 none (2013: none) of the covenants relating to drawn down facilities had been breached.

34. OPERATING LEASE PAYMENT COMMITMENTS

At the end of the reporting period, the total of future minimum lease payments under non-cancellable operating leases are payable as follows:

	Group		
	2014	2013	
	HK\$'000	HK\$'000	
Not later than one year	7,245	7,465	
Later than one year and not later than five years	8,035	842	
Later than five years	2,410		
	17,690	8,307	

Operating lease payments are for rentals payable for the factory, office premises and staff quarters. Certain lease rental terms were negotiated for an average term of one to five years and certain leases were entered with no commitment terms.

35. CAPITAL COMMITMENTS

At the end of the reporting period, the capital commitments of the Group are as follows:

	Gro	Group		
	2014	2013		
	HK\$'000	HK\$'000		
Property, plant and equipment				
Contracted but not provided for	197	19,801		
Authorised but not contracted for	249,220	254,600		
	249,417	274,401		

67

ANNUAL REPORT

36. DERIVATIVE FINANCIAL INSTRUMENTS

Interest rate swaps:

The entity uses interest rates swaps to manage its exposure to interest rate movements on the term loans and its bank borrowings. Contracts with nominal values of HK\$325.3 million and USD2.6 million have fixed interest payments at an average rate of 1.55% to 4.75% per annum for periods up until September 2016 and the floating rate in Hong Kong Interbank Offer Rate with spread from plus 1.05% to plus 3.5%.

At 31 December 2014, the fair value loss of the interest rate swaps has not been recognised as the amount was immaterial.

STATISTICS OF SHAREHOLDINGS

AS AT 16 MARCH 2015

SHARE CAPITAL

Authorised share capital : HK\$750,000,000
Issued and fully paid-up capital : HK\$246,000,000
Number of Shares : 32,800,000
Class of Shares : Ordinary share
Voting rights : one vote per share

DISTRIBUTION OF SHAREHOLDINGS

	NO. OF			
SIZE OF SHAREHOLDINGS	SHAREHOLDERS	%	NO. OF SHARES	%
1 - 99	1	0.24	1	0.00
100 - 1,000	166	39.43	94,500	0.29
1,001 - 10,000	182	43.23	803,699	2.45
10,001 - 1,000,000	69	16.39	4,182,900	12.75
1,000,001 AND ABOVE	3	0.71	27,718,900	84.51
TOTAL	421	100.00	32,800,000	100.00

NO. OF SHARES

%

TWENTY LARGEST SHAREHOLDERS

NO. NAME

HL BANK NOMINEES (SINGAPORE) PTE LTD 76.10 24,961,400 2 DBS VICKERS SECURITIES (SINGAPORE) PTE LTD 1,379,100 4.20 PHILLIP SECURITIES PTE LTD 3 1,378,400 4 20 4 OCBC SECURITIES PRIVATE LIMITED 496,000 1.51 MAYBANK KIM ENG SECURITIES PTE. LTD. 5 425,100 1.30 6 CITIBANK NOMINEES SINGAPORE PTE LTD 279,400 0.85 7 GOH CHOON WEI OR GOH SOON POH 245,000 0.75 RAFFLES NOMINEES (PTE) LIMITED 8 0.68 224,100 DBS NOMINEES (PRIVATE) LIMITED 210,300 0.64 LIM KIM CHIN 10 157,100 0.48 LIEW WING ONN 150,000 0.46 11 HENG CHEW HOCK (WANG QIUFU) 99,100 0.30 **UOB KAY HIAN PRIVATE LIMITED** 98,000 0.30 13 14 TAN ENG HONG 93,100 0.28 15 CIMB SECURITIES (SINGAPORE) PTE. LTD. 65,600 0.20 HENG KOK HUAT @YHENG KOK HUAT 62,500 0.19 16 SIOW CHER LIANG 61,000 0.19 17 HOH FUNG LING 60,000 0.18 18 19 SEE SHUN SHENG 60.000 0.18 20 UNITED OVERSEAS BANK NOMINEES (PRIVATE) LIMITED 59,900 0.18 **TOTAL** 30,565,100 93.17

68

STATISTICS OF SHAREHOLDINGS (cont'd)

AS AT 16 MARCH 2015

SUBSTANTIAL SHAREHOLDERS

	Direct I	Direct Interest		Deemed Interest	
Name of Shareholder	No. of Shares	%	No. of Shares	%	
DJKS Holdings Limited (1)	24,100,000	73.48	-	-	
Tam Jo Tak, Dominic (2) (3)	-	-	24,100,000	73.48	
Yau Hing Wah, John (2) (3)	-	-	24,100,000	73.48	

Notes:

- DJKS Holdings is holding the shares through its nominee, HL Bank Nominees (S) Pte Ltd.
- Mr. Tam Jo Tak, Dominic and Mr. Yau Hing Wah, John hold 57.14% and 28.57% respectively of the equity interest in DJKS Holdings Limited and thus they are deemed to be interested in DJKS Holdings Limited's shareholding in the Company.
- (3) As at 21 January 2015 (the 21st day after the end of the financial year), the direct and deemed interest of each of Mr. Tam Jo Tak, Dominic and Mr. Yau Hing Wah, John is the same as at 16 March 2015, and both Mr. Tam and Mr. Yau do not have any direct or deemed interest in convertible securities. Save as disclosed, none of the directors has any direct or deemed interest in the shares and convertible securities of the Company as at 21 January 2015.

PERCENTAGE OF SHAREHOLDINGS IN HANDS OF PUBLIC

Based on the information available to the Company as at 16 March 2015, 26.52% (representing 8,700,000 shares) of the issued shares of the Company is held by the public and therefore Rule 723 of the SGX Listing Manual is complied with.

NOTICE OF THE ANNUAL GENERAL MEETING

NOTICE IS HEREBY GIVEN that the Annual General Meeting of the Company will be held at 10 Collyer Quay, #27-00, Ocean Financial Centre, Singapore 049315 on Tuesday, 28 April 2015 at 10.00 am for the following purposes:

As Ordinary Business

 To receive and adopt the Audited Financial Statements of the Company for the financial year ended 31 December 2014, together with the Reports of the Directors and Auditors thereon.

(Resolution 1)

2. To approve the payment of Directors' Fees of S\$ 200,000 for the financial year ending 31 December 2015 [2014: S\$200,000]. [See Explanatory Note (i)]

(Resolution 2)

3. To re-elect Mr. Chiu Hau Shun, Simon, a Director retiring pursuant to Article 86 of the Company's Articles of Association. [See Explanatory Note (ii)]

(Resolution 3)

4. To re-appoint Messrs RSM Nelson Wheeler and RSM Chio Lim LLP as joint Auditors, and to authorise the directors of the Company to fix their remuneration.

(Resolution 4)

As Special Business:

To consider and if deemed fit to pass the following Ordinary Resolutions with or without modifications:-

Share Issue Mandate

THAT pursuant to Rule 806 of the Listing Manual of Singapore Exchange Securities Trading Limited ("SGX-ST"), authority be and is hereby given to the Directors of the Company to allot and issue whether by way of bonus or otherwise, (i) shares; (ii) convertible securities; (iii) additional convertible securities (where an adjustment, to the number of convertible securities to which a holder is originally entitled to, is necessary as a result of any rights, bonus or other capitalization issues by the Company), notwithstanding that such authority may have ceased to be in force at the time such additional convertible securities are issued, provided that the adjustment does not give the holder of the convertible securities a benefit that a shareholder does not receive; and/or (iv) shares arising from the conversion of securities in (ii) and additional convertible securities in (iii) above, notwithstanding that such authority may have ceased to be in force at the time the shares are to be issued, and any such issue may be made at any time and upon such terms and conditions and for such purposes and to such persons as the Directors of the Company may in their absolute discretion deem fit,

PROVIDED THAT:-

- (i) the aggregate number of shares and convertible securities to be issued pursuant to this resolution shall not exceed 50% of the total number of the issued shares (excluding treasury shares) of the Company, of which the aggregate number of shares and convertible securities issued other than on a pro rata basis to existing shareholders of the Company shall not exceed 20% of the total number of the issued shares (excluding treasury shares) of the Company;
- (ii) subject to such manner of calculation as may be prescribed by the SGX-ST, for the purpose of this Resolution, the percentage of the issued share capital shall be based on the Company's total number of the issued shares (excluding treasury shares) at the time this resolution is passed, after adjusting for:
 - (a) new shares arising from the conversion or exercise of any convertible securities;
 - (b) new shares arising from exercise of share options or vesting of share awards outstanding or subsisting at the time of the passing of this Resolution, provided the options or awards were granted in compliance with Part VIII of Chapter 8 of the Listing Manual of the SGX-ST; and
 - (c) any subsequent bonus issue, consolidation or subdivision of shares;
- (iii) in exercising the authority conferred by this Resolution, the Company shall comply with the provisions of the Listing Manual of the SGX-ST for the time being in force (unless such compliance has been waived by the SGX-ST) and the Articles of Association for the time being of the Company (the "Articles"); and

70

(v) (unless revoked or varied by the Company in a general meeting) such authority shall continue in (Resolution 5) force until the conclusion of the next Annual General Meeting of the Company or the date by which the next Annual General Meeting of the Company is required by law to be held, whichever is the earlier. [See Explanatory Note (iii)]

6. Authority to allot and issue shares under the Combine Will Employee Share Option Scheme

THAT the Directors of the Company be and are hereby authorized to offer and grant options in accordance with the provisions of the Combine Will Employee Share Option Scheme (the "Scheme") and to allot and issue from time to time such number of shares in the capital of the Company as may be required to be issued pursuant to the exercise of the options under the Scheme, provided always that the aggregate number of shares to be issued pursuant to the Scheme shall not exceed fifteen per cent (15%) of the total number of the issued shares (excluding treasury shares) of the Company from time to time. [See Explanatory Note (iv)]

(Resolution 6)

7. PROPOSED RENEWAL OF SHARE PURCHASE MANDATE

THAT:

- pursuant to the Company's Articles of Association (the "Articles"), the Companies Law, Cap. 22 (i) (Law 3 of 1961, as consolidated and revised) of the Cayman Islands (the "Companies Law") and the Listing Manual of the Singapore Exchange Securities Trading Limited ("SGX-ST") (the "Listing Manual"), approval be and is hereby given for the renewal of the Share Purchase Mandate (as hereinafter defined) and the Directors of the Company be authorised to exercise all the powers of the Company to purchase or otherwise acquire issued ordinary shares of par value HK\$7.50 each, fully paid, in the capital of the Company ("Shares") not exceeding in aggregate the Prescribed Limit (as hereinafter defined), at such price(s) as may be determined by the Directors of the Company from time to time, up to the Maximum Price (as hereinafter defined), whether by way of:
 - (a) market purchase(s) ("Market Purchase"), transacted on SGX-ST and/or any other stock exchange on which the Shares may for the time being be listed and quoted; and/or
 - (b) off-market purchase(s) ("Off-Market Purchase") (if effected otherwise than on SGX-ST) in accordance with an equal access scheme(s) as may be determined or formulated by the Directors of the Company as they may consider fit and in the interests of the Company, which scheme(s) shall satisfy all the conditions prescribed by the Articles and the Listing Manual,

and otherwise in accordance with all other laws and regulations (the "Share Purchase Mandate"); and

- the authority conferred on the Directors of the Company pursuant to the Share Buyback Mandate may be exercised by the Directors of the Company at any time and from time to time during the period commencing from the passing of this resolution and expiring on the earliest of:
 - (a) the conclusion of the next annual general meeting of the Company ("AGM") following the passing of this resolution;
 - (b) the date by which such AGM is required by law or the Articles to be held;
 - (c) the date on which Share purchases or acquisitions pursuant to the Share Purchase Mandate are carried out to the full extent mandated; or
 - (d) the date on which the authority conferred by the Share Purchase Mandate is varied or revoked by ordinary resolution of the Company in a general meeting

(the "Relevant Period").

In this resolution:

- "Maximum Price" in relation to a Share to be purchased, means an amount (excluding brokerage, stamp duties, applicable goods and services tax and other related expenses) not exceeding:
- (1) in the case of a Market Purchase: 105 per cent (105%) of the Average Closing Price;
- in the case of an Off-Market Purchase: 120 per cent (120%) of the Highest Last Dealt Price, where:

NOTICE OF THE ANNUAL GENERAL MEETING (cont'd)

"Average Closing Price" means the average of the closing market prices of the Shares over the last five (5) market days, on which transactions in the Shares were recorded, preceding the day of the Market Purchase, and deemed to be adjusted for any corporate action that occurs after the relevant five-day period;

"Highest Last Dealt Price" means the highest price transacted for a Share as recorded on the market day on which there were trades in the Shares immediately preceding the day of the making of the offer pursuant to the Off-Market Purchase;

"day of the making of the offer" means the day on which the Company announces its intention to make an offer for the purchase of Shares from shareholders of the Company stating the purchase price (which shall not be more than the Maximum Price calculated on the foregoing basis) for each Share and the relevant terms of the equal access scheme for effecting the Off-Market Purchase; and

"Prescribed Limit" means ten per cent (10%) of the issued ordinary share capital of the Company as at the date of passing of this resolution unless the Company has effected a reduction of the share capital of the Company in accordance with the applicable provisions of the Companies Law, at any time during the Relevant Period, in which event the issued ordinary share capital of the Company shall be taken to be the amount of the issued ordinary share capital of the Company as altered (excluding any treasury shares that may be held by the Company from time to time); and

(iii) the Directors of the Company be and are hereby authorised to complete and do all such acts and things (including executing such documents as may be required) as they and/or any of them may consider expedient, necessary, incidental or in the interests of the Company to give effect to the transactions contemplated and/or authorised by this resolution. [See Explanatory Note (v)]

(Resolution 7)

8. To transact any other business that may properly be transacted at an Annual General Meeting.

By Order of the Board

Ng Joo Khin Company Secretary

Singapore, 13 April 2015

72

Explanatory Notes:

- (i) Resolution 2: This is to facilitate payment of Directors' Fees during the financial year in which the fees are incurred. The aggregate amount of Directors' Fees provided in the resolution is calculated on the assumption that all the present Directors of the Company will hold office for the whole of the financial year ending 31 December 2015 ("FY 2015"). Should any Director hold office for only part of FY 2015 and not the whole of FY 2015, the Director's fee payable to him will be appropriately pro-rated.
- (ii) Resolution 3: Pursuant to Article 86 of the Company's Articles of Association, Mr. Chiu Hau Shun, Simon will retire at the forthcoming Annual General Meeting and shall be eligible to offer himself for re-election at that meeting.

Details on Mr. Chiu Hau Shun, Simon are as follows:

Mr. Chiu Hau Shun, Simon, 55 Executive Director

Date of first appointment as a director: 8 October 2007

Date of last re-election as a director: 27 April 2012

Length of service as a director (as at 31 December 2014): Approximately 7 years and 2 months

Board committees served on:

Nil

Present directorships (as at 31 December 2014):

Listed companies

Nil.

Others

Simon Chiu and Associates Limited, DJKS Holdings Limited

Other principal commitments, other than directorships:

Nil

Relationships, including immediate family relationships, between Mr. Chiu Hau Shun, Simon and the Directors of the Company, the Company or its 10% shareholders:

Mr. Chiu Hau Shun, Simon holds 14.29% of the shareholding interest in DJKS Holdings Limited ("DJKS"), a controlling shareholder of the Company.

Shareholding in the Company and its related corporations:

Mr. Chiu Hau Shun, Simon holds 14.29% of the shareholding interest in DJKS, a controlling shareholder of the Company.

(iii) Resolution 5: If passed, this resolution will empower the Directors of the Company, effective until the conclusion of the next Annual General Meeting of the Company, or the date by which the next Annual General Meeting of the Company is required by law to be held or such authority is varied or revoked by the Company in a general meeting, whichever is the earlier, to issue shares, make or grant Instruments convertible into shares and to issue shares pursuant to such Instruments, up to a number not exceeding in total 50% of the issued share capital of the Company (excluding treasury shares), of which up to 20% may be issued other than on a pro-rata basis to shareholders.

For determining the aggregate number of shares that may be issued, the total number of issued shares will be calculated based on the total number of issued shares in the capital of the Company (excluding treasury shares) at the time this resolution is passed, after adjusting for:-

- (a) new shares arising from the conversion or exercise of any convertible securities
- (b) new shares arising from the exercise of share options or vesting of share awards outstanding or subsisting at the time of the passing of this resolution, provided the options or awards were granted in compliance with Part VIII of Chapter 8 of the Listing Manual of the SGX-ST; and
- (c) any subsequent bonus issue, consolidation or subdivision of shares.

73

NOTICE OF THE ANNUAL GENERAL MEETING (cont'd)

- (iv) Resolution 6: If passed, the aggregate number of shares to be issued under the Combine Will Employee Share Option Scheme shall not exceed 15% of the total issued ordinary share capital (excluding treasury shares) of the Company from time to time.
- (v) Resolution 7: If passed, this resolution authorizes the Directors of the Company to purchase Shares by way of Market Purchases and/or Off-Market Purchases according to prescribed rules and regulations governed by the Companies Law and/or the Listing Manual of the SGX-ST. Further details are set out in the Appendix enclosed together with the Annual Report.

Notes:

- 1. A member entitled to attend and vote at the Annual General Meeting may appoint not more than two proxies to attend and vote on his behalf and where a member appoints more than one proxy, the proportion of the shareholding concerned to be represented by each proxy shall be specified in the Member Proxy Form. A proxy need not be a member of the Company. The instrument appointing a proxy must be deposited at the office of the Company's Singapore Share Transfer Agent, Boardroom Corporate & Advisory Services Pte. Ltd. at 50 Raffles Place, #32-01, Singapore Land Tower, Singapore 048623 not less than 48 hours before the time set for the holding of the Annual General Meeting.
- 2. If a member is unable to attend the Annual General Meeting and wishes to appoint a proxy to attend and vote at the Annual General Meeting in his stead, then he should complete and sign the relevant Member Proxy Form and deposit the duly completed Member Proxy Form at the office of the Company's Singapore Share Transfer Agent, Boardroom Corporate & Advisory Services Pte. Ltd. at 50 Raffles Place #32-01, Singapore Land Tower, Singapore 048623 not later than 48 hours before the time set for the holding of the Annual General Meeting.
- 3. A Depositor whose name appears in the Depository Register (as defined in Section 130A of the Companies Act (Chapter 50) of Singapore) as at a time not earlier than 48 hours prior to the time of the Annual General Meeting who/which is (i) an individual but is unable to attend the Annual General Meeting personally and wishes to appoint a nominee to attend and vote; or (ii) a corporation, must complete, sign and return the Depositor Proxy Form and deposit the duly completed Depositor Proxy Form at the office of the Singapore Share Transfer Agent, Boardroom Corporate & Advisory Services Pte. Ltd. at 50 Raffles Place #32-01, Singapore Land Tower, Singapore 048623, at least forty-eight (48) hours before the time of the Annual General Meeting.
- 4. If a member who has Shares entered against his name in the Depository Register and Shares registered in his name in the Register of Members of the Company is unable to attend the Annual General Meeting and wishes to appoint a proxy, he should use the Depositor Proxy Form and the Member Proxy Form for, respectively, the Shares entered against his name in the Depository Register and the Shares registered in his name in the Register of Members of the Company.
- 5. A Depositor who is an individual and whose name is shown in the Depository Register as at a time not earlier than 48 hours prior to the time of the Annual General Meeting and who wishes to attend the Annual General Meeting in person need not take any further action and can attend and vote at the Annual General Meeting as CDP's proxy without the lodgment of any proxy form.

By Order of the Board Ng Joo Khin Company Secretary Singapore, 13 April 2015

PERSONAL DATA PRIVACY

By submitting an instrument appointing a proxy(ies) and/or representative(s) to attend, speak and vote at the Annual General Meeting and/or any adjournment thereof, a member of the Company (i) consents to the collection, use and disclosure of the member's personal data by the Company (or its agents or service providers) for the purpose of the processing, administration and analysis by the Company (or its agents or service providers) of proxies and representatives appointed for the Annual General Meeting (including any adjournment thereof) and the preparation and compilation of the attendance lists, minutes and other documents relating to the Annual General Meeting (including any adjournment thereof), and in order for the Company (or its agents or service providers) to comply with any applicable laws, listing rules, regulations and/or guidelines (collectively, the "Purposes"), (ii) warrants that where the member discloses the personal data of the member's proxy(ies) and/or representative(s) to the Company (or its agents or service providers), the member has obtained the prior consent of such proxy(ies) and/or representative(s) for the collection, use and disclosure by the Company (or its agents or service providers) of the personal data of such proxy(ies) and/or representative(s) for the Purposes, and (iii) agrees that the member will indemnify the Company in respect of any penalties, liabilities, claims, demands, losses and damages as a result of the member's breach of warranty.

74





Combine Will International Holdings Limited 聯志國際控股有限公司

Incorporated in the Cayman Islands on 8 October 2007 (Company Registration No. MC-196613)